CAMERA BRACKETS

WBCAA WALL AND CEILING MOUNT

Made of alluminium, color RAL9002

Load rating: 5kg/11lb

Environment: Indoor / Outdoor

Length: 170mm (6.7in)

WBCLA WALL AND CEILING MOUNT

Made of tecnopolymer material

Load rating: 3kg (6.6lb)

Length: 173mm (6.8in)

Adjustment and fixing by only one bolt

WBCV SERIES OF WALL AND CEILING BRACKETS

Made of aluminium with a nylon base

Load rating: 2kg (4.4lb)

Length: 80, 140, 190mm (3.1, 5.5 and 7.4in)

50mm (1.9in) optional extension (WBCP5A)

Adjustment and locking by manually adjustable ring

WBCD SERIES OF WALL AND CEILING BRACKETS

Made of aluminium with swivel and nylon base

Load rating: 1kg (2.2lb)

Length: 80, 140, 190mm (3.1, 5.5 and 7.4in)

50mm (1.9in) optional extension (WBCP5A)

Adjustment and fixing by only one bolt

LXBKC1 WALL AND CEILING MOUNT

In fiberglass reinforced nylon, black color

Load rating: 1kg (2.2lb)

Length: 100mm

Fully adjustable swivel head

LXBKC2 WALL AND CEILING EXTENSIBLE MOUNT

In fiberglass reinforced nylon, black color

Load rating: 2kg (4.4lb)

Extensible length: from 125mm to 190mm (from 4.9in to 7.5in)

Fully adjustable swivel head



WBCA



WBCLA



WBCV



 ${\sf WBCD}$



LXBCK1



LXBCK2

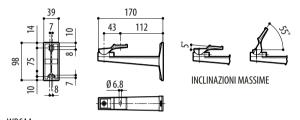


PACKAGE			
Model Number	Weight	Dimensions (WxHxL)	Master carton
WBCAA	-	38x14.5x38cm	25
WBCLA	-	38x14.5x38cm	25
WBCV19A	7.5kg (16.5lb) 22x42x21cm	50
WBCV14A	5.9kg (13lb)	16.5x15.5x49cm	50
WBCV8A	4.7kg (10.3lb) 15.5x14x42.5cm	50
WBCP5A	0.3kg (0.7lb)	8.5x5.5x11.5cm	10

PACKAGE					
Model Number	Weight	Dimensions (WxHxL)	Master carton		
WBCD19A	7.5kg (16.5	lb) 22x42x21cm	50		
WBCD14A	5.9kg (13lb)) 16.5x15.5x49cm	50		
WBCD8A	4.7kg (10.3	lb) 15.5x14x42.5cm	50		
WBCP5A	0.3kg (0.7lb) 8.5x5.5x11.5cm	10		
LXBKC1	2.5kg (5.5lb) 42x43x18.5cm	25		
LXBKC2	3.2kg (7lb)	42x43x18.5cm	25		

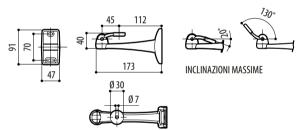
TECHNICAL DRAWINGS

Sizes in millimeters.

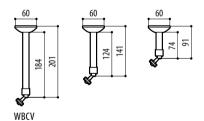


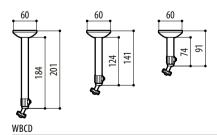
WBCAA

TECHNICAL DRAWINGS



WBCLA





LXBKC2

