BRACKETS AND ADAPTERS FOR CAMERA HOUSINGS

WBJA

WBMA

WB0VA2

WB0V3A2

WFWCA

WDIA WALL MOUNT
WBJA WALL MOUNT Made of aluminium
Fully adjustable swivel head
Load rating: 25kg (55lb)
Height: 185mm (7.3in)
Unit weight: 0.6kg (1.3lb)
WBMA WALL MOUNT
Made of aluminium
Fully adjustable swivel head
Load rating: 25kg (55lb)
Length: 204mm (8in) Unit weight: 0.5kg (1.1lb)
Unit weight. U.Skg (1. hb)
WBOVA2 WALL MOUNT
Made of aluminium
Fully adjustable swivel head
Internal cable management
Load rating: 25kg (55lb)
Length: 204mm (8in)
The sealing rings OWBIP2 or OWBIP3 ensure an IP66 protection to the housing
Unit weight: 0.6kg (1.3lb)
WBOV3A2 WALL BRACKET WITH SUPPORT PLATE AND WEATHERPROOF
JUNCTION BOX Made of aluminium
Internal cable management directly to the box
Load rating: 25kg (55lb)
Length: 204mm (8in)
The sealing rings OWBIP2 or OWBIP3 ensure an IP66 protection to the housing
Unit weight: 2.4kg (5.3lb)
WBLA WALL BRACKET FOR HGV
Solid anticorodal aluminium construction
Load rating: 70kg (154lb)
Length: 457.5mm (18,7in)
Unit weight: 6.6kg (14.5lb)
WCM3A CEILING MOUNT
Made of aluminium
Fully adjustable swivel head
Load rating: 15kg (33.5lb)
Length: 300mm (11.8in)
Unit weight: 1.8kg (4lb)
WFWCA PARAPET BRACKET
Made of aluminium
Fully adjustable swivel head
Load rating: 15kg (33.5lb)
Length: 185mm (7.3in)
Available extension through WFWBTA
Unit weight: 0.5kg (1.1lb)















WCM4A2 CEILING MOUNT

Made of aluminium tube Internal cable management

Load rating: 15kg (33.5lb) Length: 412mm (16.2in) Unit weight: 1.3kg (2.8lb)

WCM5A CEILING MOUNT

Made of aluminium Load rating: 15kg (33.5lb)

Length: 412mm (16.2in)

500mm (19in) linear extension available with WCMPA

Unit weight: 1.4kg (3lb)

WCMPA LINEAR EXTENSION FOR WCM4A2 AND WCM5A

It allows a 500mm (19in) extension

Unit weight: 0.5kg (1.1lb)

WCWA CORNER MOUNT ADAPTER

Made of steel

Load rating: 30kg (66lb)

WSFPA POLE MOUNT ADAPTOR

Made of aluminium

It allows the internal cable management

Load rating: 30kg (66lb)

For pole diameters: 65÷110mm (2.6÷4.3in)

Unit weight: 0.9kg

DBHWGC POLE MOUNT ADAPTOR

Made of steel

For pole diameters: 210÷225mm (8.3÷8.6in)

Load rating: 25kg (55lb)

WCPA REINFORCING SUPPORT PLATE FOR POOR CONSISTENCY WALLS

Made of aluminium

Available with a supporting box with internal cable channel

Load rating: 50kg (110lb)

Unit weight: 0.6kg (1.3lb)





WCMPA

WCWA



WSFPA



DBHWGC



1:1

WCPA

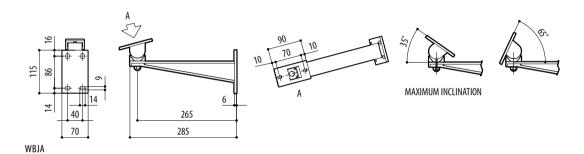
	Wall					Ceiling			Column
Bracket	WBLA	WBJA	WBMA	WB0VA2	WB0V3A2	WCM3A	WCM4A2	WCM5A	WFWCA
Length	457mm (18in)	285mm (11in)	226mm (9in)	201mm (8in)	238mm (9.4in)	300mm (11.8in)	412mm (16.2in)	412mm (16.2in)	185mm (7.3in)
HOV	_	1	-	1	1	1	1	/	/
HTV	_	1	-	1	1	1	1	1	1
PUNTO	-	1	-	1	1	1	1	1	1
VERSO COMPACT	_	1	1	1	1	1	1	1	1
VERSO	_	1	_	1	1	1	1	1	1
HEK	_	_	1	1	1	1	1	1	1
HEB	_	1	1	1	1	1	1	1	1
HEG	_	1	_	_	_	_	_	1	1
HTG	_	1	_	_	_	_	_	1	1
HGV	1	_	_	_	_	_	_	_	_

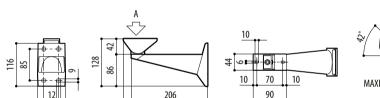
PACKAGE			
Model Number	Weight	Dimensions (WxHxL)	Master carton
WBJA	0.7kg (1,5lb)	7.5x12x31cm (3x5x12in)	20
WBMA	0.6kg (1.3lb)	7.5x12x23cm (3x4.7x9in)	25
WB0VA2	0.7kg (1,5lb)	8.5x13x22cm (3.3x5x9in)	25
WB0V3A2	2.5kg (5.5lb)	11x19x53cm (4.3x7.5x21in)	-
WBLA	7kg (15.4lb)	27x18x49cm (10.5x7x19in)	-
WCM3A	2.1kg (4.6lb)	13x32.5x27cm (5x13x11in)	12
WFWCA	1kg (2.2lb)	14.5x15x27cm (6x6x11in)	15

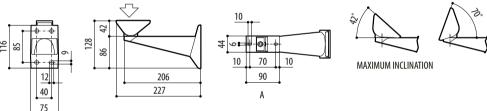
PACKAGE			
Model Number	Weight	Dimensions (WxHxL)	Master carton
WCM4A2	1.7kg (3.7lb)	10.5x37x37cm (4x14x14in)	6
WCM5A	1.7kg (3.7lb)	10.5x37x37cm (4x14x14in)	6
WCMPA	0.6kg (1.3lb)	6x6x58.5cm (2x2x23in)	-
WSFPA	1kg (2.2lb)	10x16x23cm (4x6x9in)	15
DBHWGC	1.5kg (3.3lb)	24x15x22cm (9x6x9in)	10
WCWA	1.1kg (2.2lb)	14.5x15x27cm (6x6x11in)	15
WCPA	0.7kg (1.5lb)	10x16x23cm (4x6x9in)	30

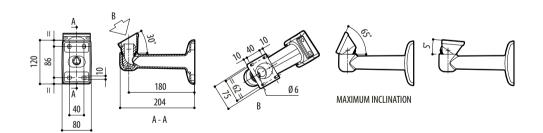
TECHNICAL DRAWINGS

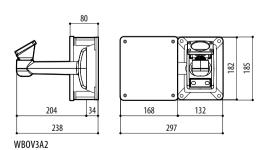
Sizes in millimeters.









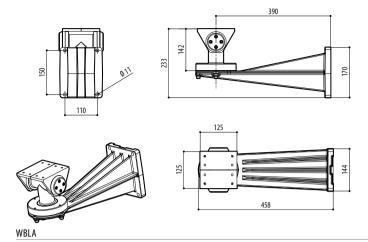


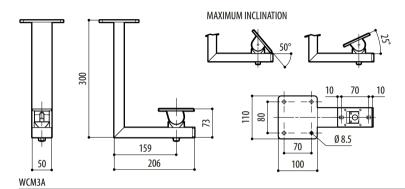


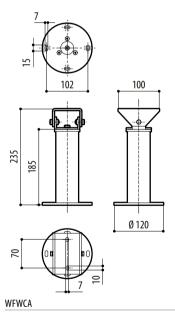
WBMA

WB0VA2

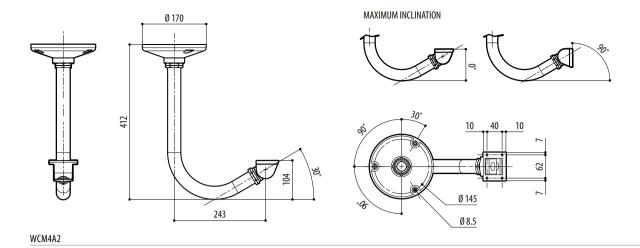
Sizes in millimeters.

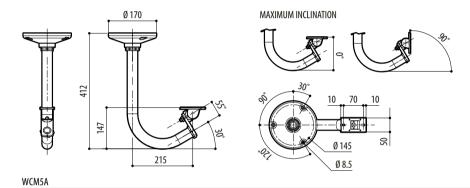


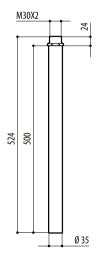




Sizes in millimeters.

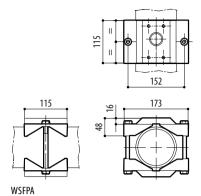


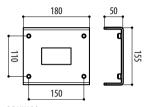






Sizes in millimeters.





DBHWGC

