



VN-306T 6-Channel Digital Video Server

- 6-Channel Digital Video Server transmits high quality video across the network for remote viewing and recording
- Powered by ViconNet software
- Transmission of up to 6 digital video channels
- Maximum system transmission rate of *30 fps (*25 fps PAL version) over the 6 video channels
- Uses optimized proprietary compression based on MPEG4 that maximizes data size and picture quality
- Simultaneous transmission of multiple channel video across the LAN and WAN (Internet) to connected Kollector Elite recorders and ViconNet workstations
- Can be remotely configured from Kollector Elite recorders and ViconNet workstations
- Macros can be created remotely to view and record video, access preset positions and trigger alarms
- Alarms can be triggered by locally connected sensors

The VN-306T Server is a 6-channel digital video server powered by a new software platform called ViconNet. This platform allows each VN-306T to collect local video from its analog inputs and send streamed video over the network to the ViconNet Master Workstations for viewing and recording.

ViconNet also powers each VN-306T Server with the ability to be remotely configured from other Kollector Elite recorders and workstations on the network. Changes to server parameters are possible from one or more ViconNet Global Master Workstations or Kollector Elite recorders. In addition, the server supports full PTZ control, alarm reporting, picture quality configuration, external sensors, macros, and alarm configuration.

The VN-306T distributes its own 6 channels of collected video to each workstation, or other Kollector Elite Server, upon request over a network. Each recorder and workstation is capable of viewing a total of 16 simultaneous cameras while supporting archiving, system configuration and the control of pan/tilt/zoom drives.

The VN-306T includes full support for NTSC/EIA and PAL/CCIR video cameras. In addition, the VN-306T supports Internet connectivity for remote video transmission.

*The actual fps may vary between 22 - 30 fps due to the volume of network activity, the number of accessed cameras and the amount of scene activity.

Vicon strongly recommends the use of uninterruptible power supply systems (UPS) to prevent voltage fluctuations that can affect operation, cause video loss and damage to the equipment.

ASSOCIATED EQUIPMENT AND ACCESSORIES

Kollector Elite Digital Video Recorder, Product Code varies by model: 16-channel networked digital video recorder for use with Kollector Pro Series recorders and ViconNet VN5000 systems. Product Specification V112.

ViconNet VN5000 Master Workstation, Product Code 8221: PC computer preloaded with VN1000 Master Control Software for use with Kollector Pro Series recorders and Kollector Elite recorders. Product Specification V113.

Model VN-MON Monitor, Product Code 8222: 17-inch VGA monitor for use with Kollector Pro Series recorders and Vicon Net VN5000 systems.

Model VN-17FLT Monitor, Product Code 8237: 17-inch flat screen monitor for use with Kollector Pro Series recorders and ViconNet VN5000 systems. Product Specification V127.

NETSWITCH-8 Network Switch, Product Code 7787: 8 port, 10/100 autosensing network switch, stackable.

Model V650-UPS Uninterruptible Power Supply, Product Code 8298: 650 VA/400 W unit with DB-9 port (RS-232) and 120 VAC input/output.

Vicon Product Facts		Product Code: 8301	SEC: 4	SPEC: V129 REV: 1104
---------------------	--	--------------------	--------	-------------------------

Vicon part number 8009-7129-00-01 Windows is a registered trademark of Microsoft Corporation. Product Specifications subject to change without notice.

1

Technical Information

ELECRICAL		Alarm Input Type	: Each alarm input is automatically
Input Voltage:	110 - 230 VAC +/- 10%, 50/60 Hz using 12 VDC output transformer.		configured as a normally opened (NO) or normally closed (NC) trigger.
Current	: 0.3 A maximum at 12 VDC.	SOFTWARE OPER	ATION
Power Consumption:	22.5 Watts nominal.	Network Setup	: Standard network protocol type using IP addressing scheme and separate
Heat Equivalent:	1.3 Btu/min (0.3 kg-cal/min). Note: These figures represent the		PC application software.
Connector Types/	conversion of 100% of the electrical energy to heat. Actual percentage of the heat generated will be less and will vary from product to product. These figures are provided as an aid in determining the extent of cooling required for an installation. Analog Video Inputs: 6 BNC-F.	Site Authorization:	Server can be setup using remote recorder or workstation GUI. Site name and authorization can be established by User and Group. Permissions can be assigned for macro create & edit, alarm setup, Authentication, Reports and System Status.
Quantities.	 Power: 1 coaxial socket. Network: 1 standard RJ-45 port. Sensor Input: 4 2-pin terminal block connections. PTZ Control Port: 1 4-pin terminal block connection using RS-422 		: System macros can be added, edited, and deleted using the Server's cameras and detectors. In addition, within macros, alarms can be sent and remote macros run.
Number of Video Channels	protocol. : 6, BNC-F type inputs	Alarm Setup	: Server alarms can be established by adding sensors. Alarms can be triggered on video motion detection and loss. Alarms can be sent to
Video Formats Supported	: NTSC, PAL, EIA and CCIR.		remote units. In addition, sensors can be deleted from the device list.
Video Transmission	6 simultaneous channels @ 30 frames per second (25 fps PAL version), maximum. 30 fps (25 fps	Device Settings:	The Server's cameras and sensors can be named. Cameras can be setup as PTZ types and full descriptions can be added.
Camera to Server Analog Input Video Transmission Distance (coaxial	PAL version) is divided among the 6 channels.	Authentication:	The video from the Server's cameras are set to view the Authentication status symbol (A) on the displayed video.
	: 1000 ft (305 m) nominal.	MECHANICAL	
Video Transmission Resolution	: 480 horizontal TV lines maximum at	Application:	Indoor.
	640 x 240 pixel pallet, 768 x 288 PAL.	Mounting:	Desk or rack mounted on shelf.
Video Quality:	 ViconNet software quality 3 – 8, selectable on an 6-position bar with 2 compression level settings in resolutions 640 x 240 (768x 288 PAL), 320 x 240 (384 x 288 PAL), 240 x 120 (288 x 144 PAL). 		Height (H): 2.7 in. (67 mm). Width (W): 9.75 in. (248 mm). Depth (D): 8.5 in. (217 mm). Note: Dimensions exclude connectors.
Video Bandwidth	0.8 Mbps, nom. See Bandwidth chart.	-	: 3.3 lb (1.5 kg), approximately.
Panel Indicators:	 1 red LED used for power indication. 1 yellow LED used for transmission indication. 		: Screened aluminum case. : Black.

2	Vicon Product Facts	Sr Sr Sr Sr Sr Sr Sr Sr Sr Sr Sr Sr Sr S		Product Code: 8301	SEC: 1	SPEC: V129	REV: 1104
---	---------------------	---	--	--------------------	--------	------------	-----------

Technical Information

ENVIRONMENTAL

Operating

Temperature Range: 32 to 122° F (0 to 50° C).

Operating Humidity Range: Up to 95% relative, noncondensing.

Ideal Room Temperature Range: 66 to 75° F (19 to 25° C).

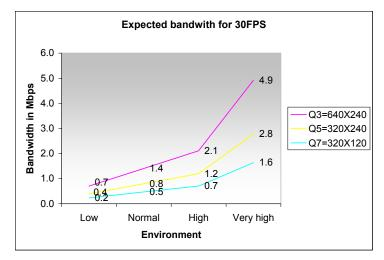
Ideal Room

Humidity Range: 80% relative, non-condensing.

Maximum Room Temperature Range: 50 - 86°F (10 - 30°C).

Storage Temperature Range: -4 to 158° F (-20 to 70° C).

Storage Humidity Range: 0 to 95% relative, non-condensing.

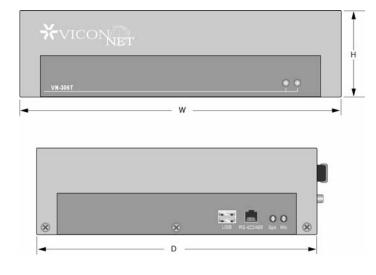


VN-306T	Remote Hard Drive Storage (GB)								
VIN-5001	60	200	300	500	600	900	1000	2000	3000
Days Recording	24	80	120	200	240	360	400	800	1200

Note: This table is based on the following conditions:

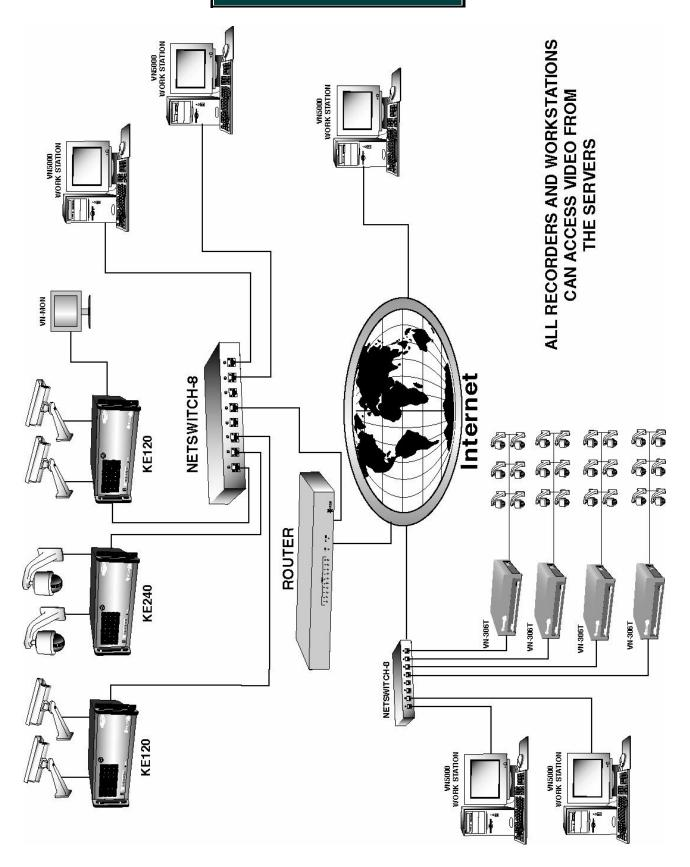
- 24 hours normal activity with 50% detected movement over time, Normal compression and Quality Q5 (320 x 240 pixels NTSC, 384 x 288 pixels PAL)

- Recording durations may vary based on actual scene activity.



Vicon Product Facts	Model No: VN-306T	Product Code: 8301	SEC: 1	SPEC: V129 REV: 1104	3
---------------------	-------------------	--------------------	--------	-------------------------	---

Product Specification



VICON INDUSTRIES	89 Arkay Drive Hauppauge, NY 11788	TEL: 631-952-2288 FAX: 631-951-2288		
	www.vicon-cctv.com	TOLL FREE: 800-645-9116		
Copyright © 2004 Vicon Industries Inc. All rights reserved.		Vicon and its logo are registered trademarks of Vicon Industries Industries		

4