

PRODUCT SPECIFICATION

MODEL: V2400WM AND V2400AWM PRODUCT CODE: 1954 AND 1957

DESCRIPTION: HEAVY-DUTY WALL MOUNTS

Models V2400WM and V2400AWM Heavy-Duty Wall Mounts are designed to support pan-and tilt drives, scanners, camera/lens systems, and environmental housings with total camera station load ratings of up to 200 pounds (91kg) for the V2400WM and 100 pounds (45 kg) for the V2400AWM. These industrial, outdoor units are constructed of die-cast aluminum.

TECHNICAL INFORMATION

MECHANICAL

Wall or vertical structure; four 3/8-Mounting:

inch bolts. See Figure 1.

Wall or corner installation; support strut and corner mounting bracket.

See Figure 2

V2400WM; fixed Type:

V2400AWM; adjustable.

Maximum Tilt: V2400AWM; ±60°.

Maximum Rotation: V2400AWM: 360°

> Load Rating: V2400WM; 200lb (90.8 kg)

V2400AWM; 100lb (45.4 kg)

Application: Outdoor.

Cable Runs: Provision to run cables through to

base of unit.

Construction: Base; die-cast aluminum

Extrusion; aluminum.

End cap; foam-molded plastic.

REV. SPEC NO. **NOTES** SEC. SUPERSEDES PRODUCT 417 289 7 **SPECIFICATION 417-1084**



V2400WM WALL MOUNT

Finish: Base; cast-iron gray semi-gloss

enamel.

See Table 1.

Dimensions: See Figures 1,2 and 3.

Weight: See Table 1. **Shipping Information**

ASSOCIATED EQUIPMENT AND ACCESSORIES

Model V2400CMB Corner Mounting Bracket: For corner mounting capabilities. Product Code 1956.

Model V2400S Support Strut: Provides added strength for heavy loads. Can be used alone or with corner mounting bracket. Product Code 1955.

Model V20A Pole Mounting Adapter: Accommodates pole diameters from 4 to 10 inches (10 cm to 25 cm). Product

Specification 532.

TABLE I UNIT WEIGHTS AND SHIPPING INFORMATION

	Weight		Shipping Dimensions						Shipping	Weight	Shipping	Volume
Model No.			Height		Width		Length					
	lb	kg	in.	cm	ìn.	cm	in.	cm	lb	kg	ft³	m³
V2400WM	12.3	5.6	8.6	21.8	9.3	23.6	30 9	78.5	15.4	7.0	1.4	0.04
V2400AWM	14.3	6.5	8.6	21.8	9.3	23.6	30.9	78.5	17.9	8.1	1.4	0.04
V2400S	1.9	0.9	3.6	9.1	3.6	9.1	30.3	77.8	2.5	1.1	0.2	0.006
V2400CMB	13.2	6.0	8.0	20.3	11.0	27.9	12.5	31.8	14.2	6.4	0.6	0.02

Product specifications subject to change without notice. Copyright © 1999 Vicon Industries Inc. All rights reserved.

Vicon part number 8006-7417-00-00 Vicon and its logo are registered trademarks of Vicon Industries Inc.

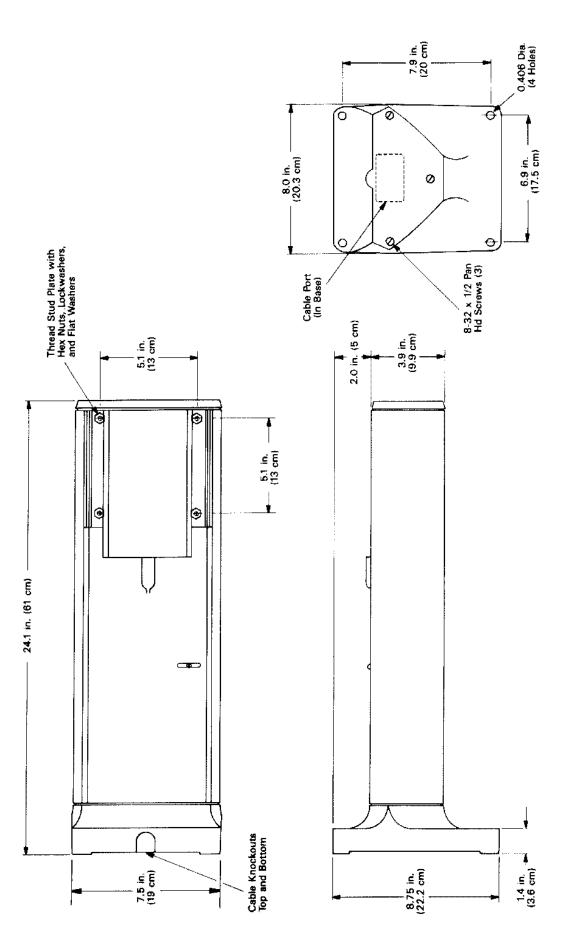


Figure 1 V2400WM Outline Drawing

2 Spec. No. 417

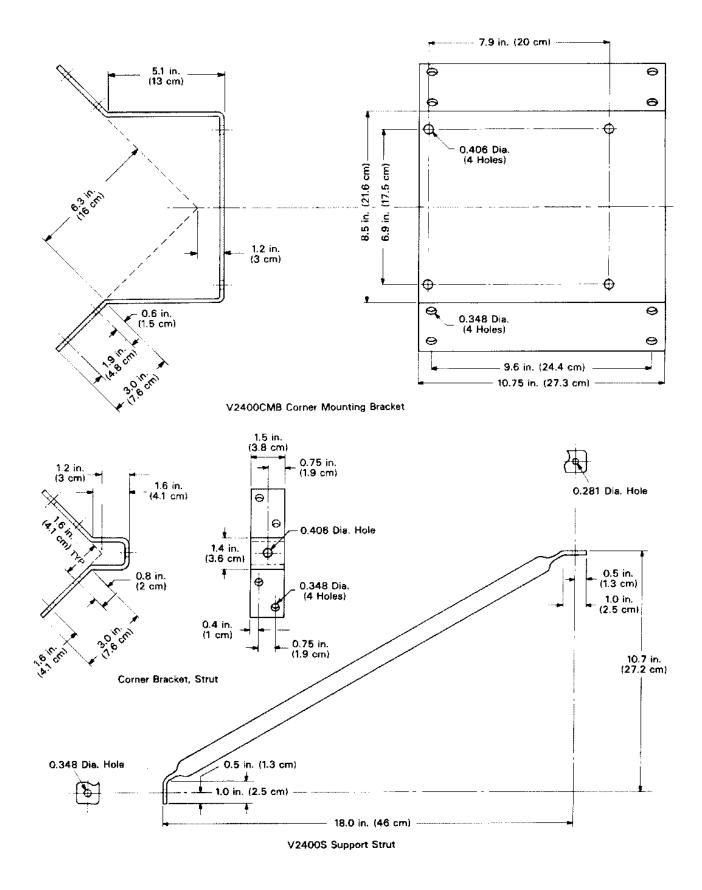
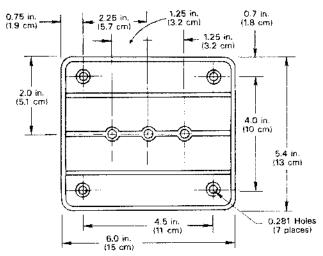

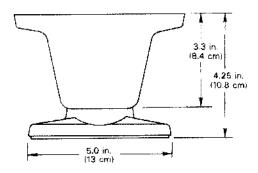


Figure 2 Mounting Accessories





V2400AWM WALL MOUNT



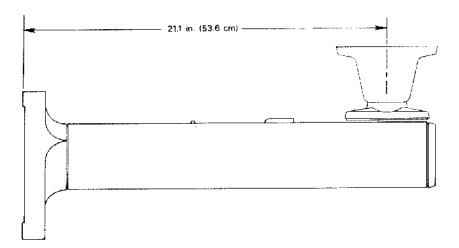


Figure 3 V2400AH Adjustable Head

4 Spec. No. 417