



### VPT-501/HZ

Article-No.: 75304

Pan/Tilt Head with heater 24VAC, 100°/sec. max., RS-485, 24VAC, RAL7032

### Mainfeatures

12kg Load Capacity

Horizontal Rotation Range: +/-185°

64 Presets

RS-485 Serial Interface (Multiple Protocol)

Protection Rating: IP66

Speed: 100°/sec. max. Backlash: <0,2° Autopan Function

Supply Voltage: 24VAC, 50/60Hz Housing Finish: RAL7032

### **Specifications**

Series	eneo VPT
Load capacity	12 kg
Load capacity	(load assembly in the horizontal and vertical center of gravity required)
Speed range at manual control	0 ~ 100° horizontal, 0 ~ 50° vertical. 0 to 100°/sec.: 0.22sec.
Preset speed	0 ~ 100° horizontal, 0 ~ 50° vertical. 180° positioning needs
	2.5sec. (at max. speed)
Rotation range	359°
Tilt range	+/-90°
Backlash	<0.2°
Limit switch control	By external PC configuration Software
Autopan	yes
Pattern	no
Positioned freely	yes
Number of presets	64
Serial interfaces	RS-422, RS-485
Protocols	Videor, Fastrax IIE, Pelco D&P, Siemens (TTY), Philips, with selectable Baud rate. Other protocols: upon request

1



# Specifications (continued)

Relay output	Aux 1~3 (open collector). Aux 1+2 control 2 Relais on R&D board. Usable for diagnose functions: Position feedback, endposition condition (active/inactive), Inside temperature, motor and camera supply voltage (42VDC, 12VDC)
Connectors	13pin and 24pin sockets
Supply voltage for lenses	4 ~ 11.5VDC
Camera voltage supply	12\/DC 24\/ΔC·1.0Δ
Supply voltage	24\/\C
Power consumption	120W max. (incl. Camera and Heater)
Temperature range (Operation)	-20°C ~ +50°C
Temperature range with built-in heater	-40°C ~ +50°C
Heater	yes
Heater	24 VAC/24 W
Mounting of illuminator possible	optional
Mounting	Upright or upside down
Protection rating	IP66
Housing material	Aluminium, Plastic
Housing	Aluminium frame with plastic covers
Colour (housing)	Eloxal CO
Colour	C0 anodized / RAL7032
Weight	8.0kg
Parts supplied	Screw set, 13pin / 24pin connectors, Allen key (5mm), PC
	Setup and Control Software on CD ROM
Special features	No mechnanical end switches, no potentiometer for positioning
	feedback. Stop position control configuration made by PC
	Control Software (included). Absolute positioning

### **Optional Accessories**

Image	Artikel-Nr. / Typ	Description
	WD-32	Wall Bracket for Pan/Tilt Heads VPT-40/501/601/651 Series, RAL7032
	MK-21	Pole Column Spacer for Pan/Tilt Heads, 200mm Height, RAL7032
	NE-128	Voltage supply unit 230V/24VAC-5A, IP66



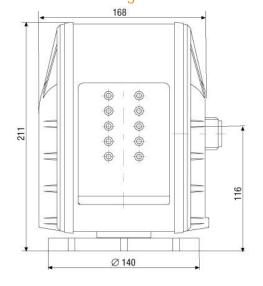
Artikel-Nr. / Typ	Description
EDC-CR1	Converter RS-232/RS-485, Repeater RS-485
LINE DRIVER	Gender Adapter RS232C/RS485 + DB9/DB25
VPT/CB3-W	Camera bracket #3 large for VPT-50X/601W RAL9016
VHM/ZB-VPT-035	Connection Cable 0.35m, VHM/ZLB to VPT-42, VPT-501, VPT-601
VHM/ZB-VPT-055	Connection Cable 0.55m, VHM/ZLB to VPT-501, VPT-601
EDC-KBD1	System Keyboard with 3-axis Joystick, 12VDC
EDC-KBDM-3	System Keyboard w. Joystick, 5" Monitor 12VDC, Fastrax Protocol
	LINE DRIVER  VPT/CB3-W  VHM/ZB-VPT-035  VHM/ZB-VPT-055

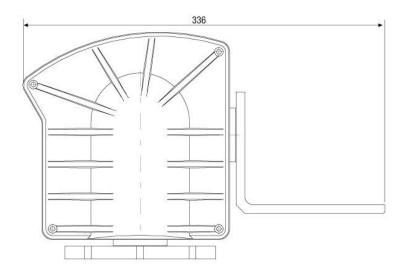


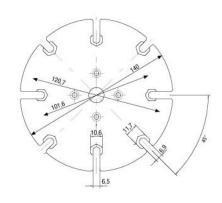
Image	Artikel-Nr. / Typ	Description
	EDC-COAX	Coax Telemetry Board for VPT-41/42, VPT- 501/601, EDC/EDMC Series assembled
	KBD-CSK-100	System Keyboard with 3-Axis Joystick, 12VDC

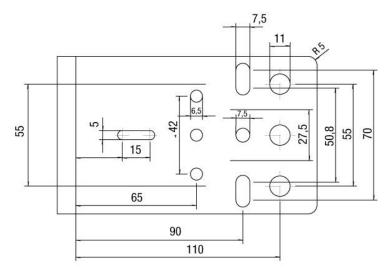


# **Technical Drawing**









Maße/Dimensions: mm



Your pai	tner fo	or ene	o prodi	ucts:	





### VPT-601/HZ

Article-No.: 75305

Pan/Tilt Head with heater, 360°, 100°/ sec. max., RS-485, 230VAC, RAL7032

### Mainfeatures

12kg Load Capacity

Rotation Range: 360° (Continuous Rotation)

64 Presets

RS-485 Serial Interface (Multiple Protocol)

Housing Finish: RAL7032

Speed: 100°/sec. max. Backlash: <0,2° Autopan Function

Supply Voltage: 230VAC/50Hz Protection Rating: IP66

### **Specifications**

Series	eneo VPT
Load capacity	12 kg
Load capacity	(load assembly in the horizontal and vertical center of gravity required)
Speed range at manual control	0 ~ 100° horizontal, 0 ~ 50° vertical. 0 to 100°/sec.: 0.22sec.
Preset speed	0 ~ 100° horizontal, 0 ~ 50° vertical. 180° positioning needs
	2.5sec. (at max. speed)
Rotation range	continuous: 360°
Tilt range	+/-90°
Backlash	<0.2°
Autopan	yes
Pattern	no
Positioned freely	yes
Number of presets	64
Serial interfaces	RS-422, RS-485
Protocols	Videor, Fastrax IIE, Pelco D&P, Siemens (TTY), Philips, with
	selectable Baud rate. Other protocols: upon request
Connectors	5m of system cable: 230V, Video (Coax), Control (CAT5)

1



# Specifications (continued)

Plua connections	24pin
Supply voltage for lenses	4 ~ 11.5VDC
Camera voltage supply	12VDC, 24VAC; 1.0A
Supply voltage	230VAC
Power consumption	120W max. (incl. Camera and Heater)
Temperature range (Operation)	-20°C ~ +50°C
Temperature range with built-in heater	-40°C ~ +50°C
Heater	yes
Mounting of illuminator possible	yes
Mounting	Upright or upside down
Hidden cable management	no
Sunshield	no
Protection rating	IP66
Housing material	Aluminium, Plastic
Housing	Aluminium frame with plastic covers
Colour (housing)	Eloxal CO
Colour	C0 anodized / RAL7032
Weight	12.5kg
Parts supplied	Screw set, 24pin connector, Allen key (5mm), PC Setup and
	Control Software on CD ROM
Special features	No potentiometer for positioning feedback. Configuration made
	by PC Control Software (included). Absolute positioning

Image	Artikel-Nr. / Typ	Description
	WD-32	Wall Bracket for Pan/Tilt Heads VPT-40/501/601/651 Series, RAL7032
I	MK-22	Pole Column Spacer for Pan/Tilt Heads 360°, 200mm Height, RAL7032
	EDC-CR1	Converter RS-232/RS-485, Repeater RS-485



mage	Artikel-Nr. / Typ	Description		
	LINE DRIVER	Gender Adapter RS232C/RS485 + DB9/DB25		
	VPT/CB3-W	Camera bracket #3 large for VPT-50X/601W RAL9016		
	VHM/ZB-VPT-035	Connection Cable 0.35m, VHM/ZLB to VPT-42, VPT-501, VPT-601		
	VHM/ZB-VPT-055	Connection Cable 0.55m, VHM/ZLB to VPT-501, VPT-601		
***************************************	EDC-KBD1	System Keyboard with 3-axis Joystick, 12VDC		
	EDC-KBDM-3	System Keyboard w. Joystick, 5" Monitor 12VDC, Fastrax Protocol		
	EDC-COAX	Coax Telemetry Board for VPT-41/42, VPT- 501/601, EDC/EDMC Series assembled		



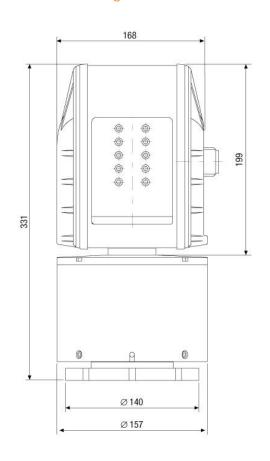
Artikel-Nr. / Typ Description Image KBD-CSK-100

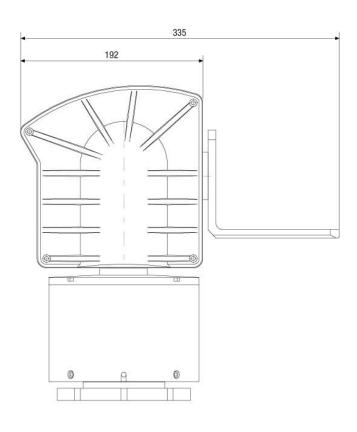


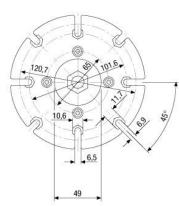
System Keyboard with 3-Axis Joystick, 12VDC

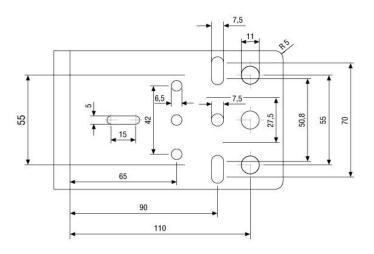


### **Technical Drawing**









Maße/Dimensions: mm



Your pai	tner fo	or ene	o prodi	ucts:	



Thermal imaging cameras for security and surveillance applications



# SR-19 | SR-35 | SR-50 | SR-100


Thermal imaging camera with multiple choices to meet a variety of needs







SR-19, SR-35, SR-50, SR-100, from FLIR Systems, the world leader for thermal imaging systems



The SR-19, SR-35, SR-50 and SR-100 are economic, fixed mounted thermal imagers. They provide crisp, clear thermal imagery in total darkness, light fog or smoke. They feature the same thermal imaging technology found in many of FLIR's most sophisticated security and surveillance systems, but are packaged for users who have short- to medium-range security and surveillance as their primary application. They include FLIR's advanced image processing techniques which deliver excellent contrast regardless of scene dynamics.

Unlike other night vision systems that require low amounts of light to generate an image, the SR-19, SR-35, SR-50 and SR-100 need no light at all.











### Extremely affordable

The SR-19 comes at an extremely affordable price. From now on, price is no longer an object to integrate thermal imaging into your existing video security networks.

# Crisp thermal images: 320 x 240 pixels

The SR-19, SR-35, SR-50 and SR-100 provide crisp, clear thermal imaging with 320 x 240 pixels. This allows the user to see more detail and detect more and smaller objects. Advanced internal camera software delivers a crisp image without the need for user adjustments. They provide high quality thermal imaging in any night- or daytime environmental conditions.

#### **Different lenses**

Different users have different needs. Therefore FLIR Systems markets the SR-cameras with different lenses. Longer lenses have a narrower field of view and give you the possibility to see targets which are further away.

The SR-19 is equipped with a 19 mm wide angle lens. It gives you an extremely wide field of view (36°), so that you can cover a large area and keep excellent situational awareness.

The SR-35 equipped with a 35 mm lens, has a horizontal field of view of 20°. The SR-50, with a 50 mm lens, has a field of view of 14°. Both are extremely suited for short range threat detection in all circumstances.

Equipped with a 100 mm lens, the SR-100 is designed for longer range security and

surveillance applications. It has a 7° field of view and can be focused over RS-232 or RS-422 protocol. With the SR-100 you will be able to detect a man-sized target at a distance of almost 2km.

### Easy-to-install

All three cameras can be easily connected to common power and video interfaces found in existing and new security systems. They can be easily integrated into any existing CCTV infrastructure providing early detection and visibility 24/7 all the year round. The images from the 320 x 240 pixels detector can be displayed on virtually any existing display that accepts composite video.

# Designed for use in harsh environments

The SR-19, SR-35, SR-50 and SR-100 are extremely rugged systems. Their vital core is well protected, meeting Mil-Std-810E and IP66 requirements, against humidity and water. A sealed lens maintains the environmental ratings of the existing enclosure. They all operate between -32°C and +55°C. They have a built-in heater which ensures a clear lens and perfect infrared images displayed on your monitor even in extremely cold environments.

### Lightweight

Very lightweight, all four thermal imaging cameras can be installed at any position. They can be mounted at an optimal observation point providing maximum field of view.

### Easy-to-use

All four versions are easy-to-use and require no operator training.



# Thermal imaging for security and surveillance applications

Thermal imaging cameras create a virtual security fence and are finding their way into many security and surveillance applications. Nuclear plants, petrochemical installations, warehouses, ports and airports, ... they all are vulnerable to theft, or even worse terrorist attacks, and can be protected by using thermal imaging cameras.

Terrorism, vandalism, and random violence threaten the safety of personnel and the integrity of public and private facilities. A comprehensive security program utilizing thermal imaging is the key to asset protection and risk mitigation. Thermal imaging exposes threats hidden in the darkness, concealed by adverse weather, and veiled by obscurants like dust, fog, and smoke.

Thermal imaging offers advantages over low light and daylight cameras in applications where lighting is impossible, too expensive or long range performance is required. For border security, port security, and critical infrastructure applications, thermal imaging has proven vital to threat detection initiatives. Even with the best daylight or lowlight cameras, there are many situations where a thermal imager outperforms all other sensors.

Thermal imaging cameras are a new weapon for intrusion detection. They detect intruders sooner, provide more time to react and protect people, assets, and infrastructures. They are operational 24 hours a day even in the darkest of nights, dense fog, snow, smoke, ... They monitor large areas over long distances.

All SR-series thermal imaging cameras can be easily installed and integrated in existing CCTV networks



### Technical specifications

### IMAGING PERFORMANCE

Detector type Spectral range

Focal Plane Array (FPA), uncooled microbolometer 320 x 240 pixels

7.5 to 13µm SR-19: 36°(H) x 27° (V) with 19 mm lens SR-35: 20° (H) x 15° (V) with 35 mm lens SR-50: 14° (H) x 10° (V) with 50 mm lens SR-100: 7° (H) x 5° (V) with 100 mm lens.

Lenses are not interchangeable and must be specified

at time of purchase. SR-19: 2.0 mrad - SR-35: 1.1 mrad - SR-50: 0.8 mrad - SR-100: 0.4 mrad Spatial resolution (IFOV) Thermal sensitivity Image frequency\* 85 mK at 25°C

7.5Hz (NTSC) or 8.3 Hz (PAL)\* SR-19 / SR-35 / SR-50: fixed - SR-100: manual

Electronic zoom Automatic Gain Control (AGC), Digital Detail Enhancement (DDE) Image processing

SYSTEM FEATURES

Focus: SR-100 only Remote Control

Automatic heater PelcoD compliance

SR-100 only: focus, 2x electronic zoom

**IMAGE PRESENTATION** 

NTSC or PAL composite video Connector types BNC (1) provides video output

Consumption

Focus

14-32 V DC or 24 V AC +/- 10% Requirements

SR-19 / SR-35 / SR-50: 6 W Nominal, 24 W startup peak, at 24V DC, at 23°C

SR-100: 8 W Nominal, 36 W startup peak, at 24V DC, at 23°C

**ENVIRONMENTAL SPECIFICATIONS** 

-32°C to +55°C -50°C to +85°C Storage temperature range Humidity Sand/dust Rain Mil-Std-810E Encapsulation Mil-Std-810E Vibration Mil-Std-810E

PHYSICAL CHARACTERISTICS

SR-19 / SR-35 / SR-50: 2.7 kg, SR-100: 3.6 kg SR-19 / SR-35 / SR-50: 279mm x 132mm x 142 mm SR-100: 381mm x 132mm x 142 mm Camera Size (L x W x H)

Shipping weight (camera + packaging) Shipping size (camera + packaging) (L x W x H)

6.9 kg 36 cm x 51 cm x 34 cm

**INTERFACES** 

RS-232 for SR-19, SR-35, SR-50

RS-422 for SR-100


Standard Package Thermal imaging camera, operator manual

> \* 30 Hz NTSC or 25 Hz PAL available. Subject to approval of the US Department of Commerce for use outside the USA

### SR-19: range performance 19 mm lens



#### SR-35: range performance 35 mm lens



#### SR-50: range performance 50 mm lens



#### SR-100: range performance 100 mm lens



Actual range may vary depending on camera set-up, environmental conditions, user experience and type of monitor or display used.

50 % probability of achieving objective at specified distance given 2°C temperature difference and 0.85 / km atmospheric attenuation factor.



SR-19

SPECIFICATIONS ARE SUBJECT TO CHANGE WITHOUT NOTICE

©Copyright 2008, FLIR Systems, Inc. All other brand and product names are trademarks of their

### FLIR Systems: a full range of infrared cameras for thermal night vision applications

Whatever your application, FLIR Systems offers a solution to make you see clearly at night and in the most diverse weather conditions.

FLIR Systems has more than 50 years of experience in the development and production of infrared cameras for night vision applications. Recent technological developments have made it possible that know-how, which was reserved for military and high-end scientific users only, has made its way to many more applications.

#### FLIR Commercial Vision Systems B.V.

Charles Petitweg 21 4847 NW Teteringen - Breda The Netherlands

: +31 (0) 765 79 41 94 Phone Fax : +31 (0) 765 79 41 99 : flir@flir.com e-mail

#### FLIR Systems, Inc

**CVS World Headquarters** 70 Castilian Drive Santa Barbara, CA 93117

USA

Phone : +1 805 964 9797 : +1 805 685 2711 Fax : sales@flir.com e-mail

### FLIR Systems Ltd.

United Kingdom

: +44 (0) 1732 220 011 Fax +44 (0) 1732 220 014 · flir@flir.com e-mail

### FLIR Systems AB

Spain

Phone : +34 915 73 48 27 : +34 915 73 58 24 Fax : flir@flir.com e-mail

#### FLIR Systems AB

Sweden

Phone +46 (0) 8 753 25 00 Fax : +46 (0) 8 753 23 64 : flir@flir.com e-mail

#### **FLIR Commercial Vision Systems** China

Phone : +86 10 5869 9786/8762 : +86 10 5869 8763 e-mail · flir@flir.com

#### FLIR Commercial Vision Systems B.V.

Dubai - United Arab Emirates +971 4 299 6898 Fax : +971 4 299 6895 e-mail : flir@flir.com

Your local dealer: