

TC9209MM-W, MM3000, TC9217MM, TC9220MM Series Monitor Mounts



- ► For mounting a 23 cm (9 in.) to a 53 cm (21 in.) monitor
- ► Wide range of sizes
- ► For wall and ceiling installations
- ▶ Adjustable tilt up to 30 and 360° swivel
- ► Top and front roll-out protection
- **▶** Sturdy construction

This series of monitor mounts provides a convenient method of mounting most monitors to ceilings and walls. Units are available for mounting 23 cm (9 in.) to 53 cm (21 in.) monitors. The trays on all units swivel and are adjustable for tilt; monitors are easily mounted to the random hole patterns on the adjustable width trays. See the compatibility chart for the correct monitor mount for your Bosch monitor.

Functions

The **MM3000** is a ceiling mount for 23 cm (9 in.) to 30 cm (12 in.) monitors. It is designed to mount to a ceiling or flat overhead surface. Its lightweight aluminum construction offers fast and easy installation. The tray locks with an Allen wrench.

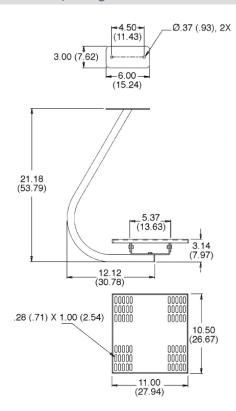
The **TC9209MM-W** is designed to mount 23 cm (9 in.) to 33 cm (13 in.) monitors to a flat wall. These units have a locking mounting tray with a key-type lock.

The **TC9200MM** series have all been redesigned to incorporate anti-roll-out brackets to provide an extra measure of safety and support to prevent a monitor from falling forward when mounted in the tilt-down position. Maximum tilt-down angle has been increased to 30°. All parts are included in the **TC9200MM-C** series to mount various monitor sizes to a structural ceiling. The TC9220EC series extension columns can be used to

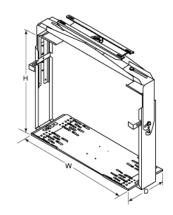
increase clearance from the ceiling by 610 mm (2 ft) and 1219 mm (4 ft) lengths.

The **TC9200MM-W** series are used to mount monitors to a flat wall. Mounting arms are included and allow for 360° swivel of the mounted monitor.

Installation/Configuration Notes

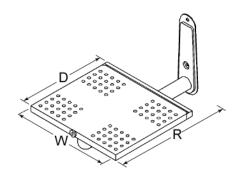


MM3000



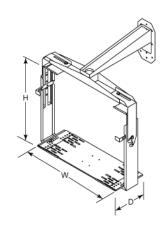
TC9217MM-C / TC9220MM-C

Model No.	Width	Height	Depth
	mm (in.)	mm (in.)	mm (in.)
TC9217MM-C	343 to 534	324 to 457	254
	(13.5 to 21)	(12.8 to 18)	(10)
TC9220MM-C	457 to 660	400 to 533	356
	(18 to 26)	(15.8 to 21)	(14)



Wall Mount: TC9209MM-W

Width	Depth	Reach
mm	mm	mm
(in.)	(in.)	(in.)
267	292	368
(10.5)	(11.5)	(14.5)



Suspended Wall Mounts: TC9217MM-W / TC9220MM-W

Model No.	Width	Height	Depth	Reach
	mm	mm	mm	mm
	(in.)	(in.)	(in.)	(in.)
TC9217MM-W	343 to 533	324 to 457	254	457
	(13.5 to 21)	(12.8 to 18)	(10)	(18)
TC9220MM-W	457 to 660	400 to 533	356	457
	(18 to 26)	(15.8 to 21)	(14)	(18)

Technical Specifications

MM3000

Monitor Size	23 cm (9 in.) to 30 cm (12 in.)
Maximum Load	18 kg (40 lb)
Pan	360°
Tilt	45° maximum forward
Finish	Off-white
Dimensions	See drawing ¹
Weight	3.62 kg (8 lb)

1. Dimensions are shown in inches; dimensions in parenthesis are in centimeters.

TC9217MM-C

Monitor Size	33 cm (13 in.) to 43 cm (17 in.)
Maximum Load	
Concrete Ceiling	65 kg (150 lb)
Wood Stud Ceiling	57 kg (125 lb)
Pan	360°
Tilt Range	30°
Finish	Black
Dimensions	See drawing
Weight	14.2 kg (31.3 lb)

TC9220MM-C

Monitor Size	48 cm (19 in.) to 53 cm (21 in.)	
Maximum Load		
Concrete Ceiling:	65 kg (150 lb)	
Wood Stud Ceiling	57 kg (125 lb)	
Pan	360°	
Tilt Range	30°	
Finish	Black	
Dimensions	See drawing	
Weight	16.7 kg (36.7 lb)	

TC9209MM-W

Monitor Size	23 cm (9 in.) to 33 cm (13 in.)
Maximum Load	22.7 kg (50 lb)
Pan	360°
Tilt Range	0°/5°/10°
Finish	Black
Dimensions	See drawing
Weight	3.9 kg (8.5 lb)

TC9217MM-W

Monitor Size	33 cm (13 in.) to 43 cm (17 in.)	
Maximum Load		
Concrete Wall	68 kg (150 lb)	
Wood Stud Wall	56.7 kg (125 lb)	

Pan	360°
Tilt Range	30°
Finish	Black
Dimensions	See drawing
Weight	18.4 kg (40.5 lb)

TC9220MM-W

Monitor Size	48 cm (19 in.) to 53 cm (21 in.)	
Maximum Load		
Concrete Wall	68 kg (150 lb)	
Wood Stud Wall	56.7 kg (125 lb)	
Pan	360°	
Tilt Range	30°	
Finish	Black	
Dimensions	See drawing	
Weight	21.3 kg (46.9 lb)	

Monitor Mount Compatibility Chart

Bosch Monitor Model No.	Ceiling Mount	Wall Mount
Monochrome		
LTC 2009/51, /61	MM3000	TC9209MM-W
LTC 2012/51, /61	MM3000	TC9209MM-W
LTC 2017/50, /60	TC9217MM-C	TC9217MM-W
LTC 2020/91	TC9220MM-C	TC9220MM-W
Color		
LTC 2810/91	TC9217MM-C	TC9217MM-W
LTC 2813/60, /90	TC9217MM-C	TC9217MM-W
LTC 2814/90	TC9217MM-C	TC9217MM-W
LTC 2821/91	TC9220MM-C	TC9220MM-W
LTC 2910/50, /60, /90	MM3000	TC9209MM-W
LTC 2915/91	TC9217MM-C	TC9217MM-W
LTC 2917/90, /91	TC9217MM-C	TC9217MM-W
LTC 2919/90	TC9220MM-C	TC9220MM-W

Ordering Information

wall, for LTC 2009, 2012, 2910

MM3000 Monitor Mount mountfor 23 cm (9 in.) to 53 cm (21 in.) monitors ceiling, for LTC 2009, 2012, 2910	899380030511
TC 9217MM-C Monitor Mount mount for 23 cm (9 in.) to 53 cm (21 in.) monitors ceiling, for LTC 2017, 2810, 2813, 2915, 2917	899380033951
TC 9220MM-C Monitor Mount mount for 23 cm (9 in.) to 53 cm (21 in.) monitors ceiling, for LTC 2020, 2821, 2919	899380033901
TC 9227MM-C Monitor Mount mount for 23 cm (9 in.) to 53 cm (21 in.) monitors ceiling, for 27 ST 220L	899380035081
TC 9209MM-W Monitor Mount	899380020791

Ordering Information

TC 9217MM-W Monitor Mount 899380033961 mount for 23 cm (9 in.) to 53 cm (21 in.) monitors wall, for LTC 2017, 2810, 2813, 2915, 2917

TC 9220MM-W Monitor Mount 899380035061 mount for 23 cm (9 in.) to 53 cm (21 in.) monitors wall, for LTC 2020, 2821, 2919

TC 9227MM-W Monitor Mount 899380035091 mount for $23 \, \text{cm} (9 \, \text{in.})$ to $53 \, \text{cm} (21 \, \text{in.})$ monitors wall for 50.8-cm (20-in.) to 68.58-cm (27-in.) monitors, 90.72 kg (200 lb)

Hardware Accessories

TC9220EC2 Extension Pole 899380033721 61 cm (24 in.), for monitor ceiling mounts

TC9220EC4 Extension Pole 899380033711 121.9 cm (48 in.), for monitor ceiling mounts

Europe, Middle East, Africa:

Bosch Security Systems B.V. P.O. Box 80002 5600 JB Eindhoven, The Netherlands Phone: +31 40 27 83955 Fax: +31 40 27 86668 emea.securitysystems@bosch.com www.boschsecurity.com

Americas:
Bosch Security Systems
130 Perinton Parkway
Fairport, New York, 14450, USA
Phone: +1 800 289 0096
Fax: +1 585 223 9180 security.sales@us.bosch.com www.boschsecurity.us

Asia-Pacific:

ASIA-PACITIC:
Bosch Security Systems Pte Ltd
38C Jalan Pemimpin
Singapore 577180
Phone: +65 6319 3450
Fax: +65 6319 3499 apr.securitysystems@bosch.com www.boschsecurity.com

Represented by