


LTC 9215/00 (S), 9219/01 Indoor/Outdoor Mounts

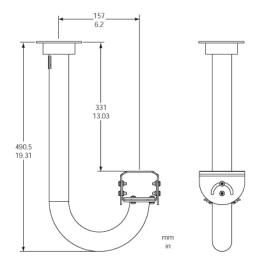


- ► Feed-through Design for Cable Management
- ► Maximum Load 9kg (20lb)
- ▶ 360° Rotation, 180° Tilt
- ► Versatile Design
- Adjustable Mount Heads
- Lightweight
- ► Corrosion-resistant Finish

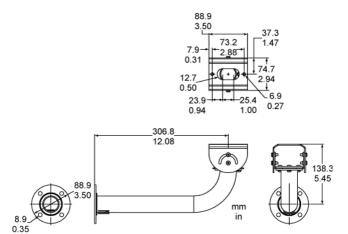
The LTC 9215/00, LTC 9215/00S, and LTC 9219/01 feed-through mounts are indoor/outdoor mounting units designed for fixed camera, or camera housing installations with up to a 9 kg (20lb) rated load. These models are made of lightweight aluminum and feature welded construction, providing an extremely rigid camera mount. In addition, the versatile swivel head rotates 360° and tilts 180° for maximum flexibility. The tubular feed-through design provides cable management from mounting head to mounting surface.

The smallest of the three mounts, LTC 9215/00S, has been designed specifically for the LTC 9480 Series housings, while the larger LTC 9215/00 and LTC 9219/01 can be used with the LTC 9480, HSG 9483, and LTC 9488 Series camera housings. All mounts come fully assembled.

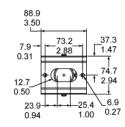
Installation/Configuration Notes

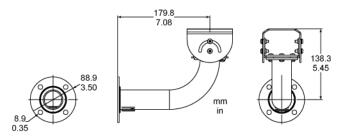


LTC 9219/01 Feed-through J-Mount



LTC 9215/00 Wall Bracket





LTC 9215 / 00S Short Wall Bracket

Technical Specifications

LTC 9215/00 30 mm (12 in) Indoor/Outdoor

Feed-through Wall Mount	
Maximum Load	9 kg (20 lb)
Mounting Head	Adjustable 360° pan, 180° tilt
Finish	Light gray
Approx. Weight	0.4 kg (0.9 lb)
Accessory for LTC9215/00	LTC9213/01 Pole Mount Adapter

LTC 9215/00S 18 cm (7 in) Indoor/Outdoor

Feed-through Wall Mount		
For use with LTC 9480 Series housings.		
Maximum Load	9 kg (20 lb)	
Mounting Head	Adjustable 360° pan, 180° tilt	
Finish	Light gray	
Approx. Weight	0.3 kg (0.7 lb)	
Accessory for LTC9215/00S	LTC9213/01 Pole Mount Adapter	

LTC 9219/01 40 cm (15 in) Indoor/Outdoor

Feed-through Ceiling J-Mount	
Maximum Load	9 kg (20 lb).
Mounting Head	Adjustable 360° pan, 180° tilt
Finish	Light gray
Approx. Weight	0.55 kg (1.2 lb)

Mounts must be mounted as shown. Warning

Ordering	Information
LTC 9215/00 Wall Bracket	

LTC 9215/00 Wall Bracket for 12-inch, 9 kg (20 lb) max load, for 9380x & 948x series housings, feed-through ver- sion, light gray finish	LTC9215/00
LTC 9215/00S Short Wall Bracket for 7-inch, 9 kg (20 lb) max load, for 938x & 948x series housings, feed-through version, light gray finish	LTC9215/00S
LTC 9219/01 Feed-through J-Mount	LTC9219/01

for 15-inch, 9 kg (20 lb) max load, for 938x & 948x series housings, light gray finish

Europe, Middle East, Africa: Bosch Security Systems B.V. P.O. Box 80002 5600 JB Eindhoven, The Netherlands Phone: + 31 40 2577 284 Fax: +31 40 2577 330 emea.securitysystems@bosch.com www.boschsecurity.com

Americas:

Americas:
Bosch Security Systems, Inc.
130 Perinton Parkway
Fairport, New York, 14450, USA
Phone: +1 800 289 0096
Fax: +1 585 223 9180 security.sales@us.bosch.com www.boschsecurity.us

Asia-Pacific:

Asia+aCITIC:
Bosch Security Systems Pte Ltd
38C Jalan Pemimpin
Singapore 577180
Phone: +65 6319 3450
Fax: +65 6319 3499 apr.securitysystems@bosch.com www.boschsecurity.com