


Advanced access and egress solutions





Trilogy T2 Electronc Cylindrical Digital Locks.... Page 2 DL2700 Series Standalone Digital Locks

Trilogy Durability With Prox Capabilities Page 4 PDL3000 Series – Electronic Locking/Prox Systems PL3000 Prox Only Cylindrical Trilogy Online Seminar

Trilogy DL4100/4500 Series Locks Page 5 DL4100, DL4500 & PDL4500 Privacy/Residency Lock

Trilogy Digital Access & Prox Access Keypads.... Page 7 DK/PDK3000 Digital Keypad Advanced Door AlarmsPage 8 – 9 PG21MS/MB Door Alarms PG30 Door Alarm PG10 LL1 Door Alarms

Alarm Lock Panic Exit Hardware Page 10 Model 715 Delayed Egress Sirenlock Models 250 & 260 Models 700 & 710

TrilogyExit Adds Audit Trail To Panic Exits..... Page 11 Trilogy Panic Exit With Audit Trail

Remote Release Mags, Powermags & RTEs.... Page 12 Remote Release PowerMag Kit RR-PM1200PAK PowerMag Electromagnetic Locks PowerExit Request-To-Exit Push Buttons

Electric Door Locks Models 103/104RA Cypher® Lock

Essential Add-ons And Extras Page 13 Strikes for Model 11A, Narrow Stile Mounting Bar, Rim Cylinder, Finger Pull, Battery Eliminator, Double Door Holder, Armored Door Loop, Single Door Strike, Double Door Strike, Outside Access Door Pull

Trilogy Family of Products Chart	Page 14
Ordering Information	Page 15

For the Alarm Lock representative near you go to www.alarmlock.com

Trilogy Access Locks ... Protection anywhere. Reliability everywhere.



Trusted by more leading retailers, firms, hospitals & colleges

- Advanced Trilogy[®] electronic pushbutton locks available in cylindrical or high-security mortise styles, in five architectural finishes.
- Easily add access control one door at a time, in under two hours
- No wiring! Weatherproof, standalone, self-contained, fingertip/PC programmable
- Supports 200 to 2000 PIN codes or uses your standard Prox ID cards
- Time-/date-stamped logs of entries, PC printable
- Automatic Lock/Unlock schedules 24-7

For more on the fast growing line of Trilogy Locks, call 1-800-ALA-LOCK or visit www.alarmlock.com for a free step-by-step tutorial on installation.

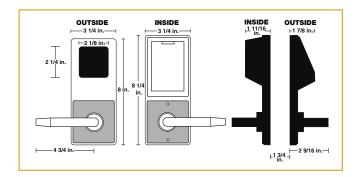


A Division of the NAPCO Security Group

Trilogy T2: Electronic cylindrical digital locks



See Trilogy's special interchangeable core preps on page 15.



Trilogy[®] T2 standalone digital lock

DL2700 Series – Our Most Popular Cylindrical Lock

- Grade 1 Durability BHMA Grade 1 Lockset with rugged clutch mechanism for exceptional strength and reliability.
- All IC Core models include a large format key in knob cylinder, supporting Best, Falcon, Arrow and KSP. "Special Order Interchangeable Core Preps: Yale, Medeco, Sargent, Corbin/ Russwin, Schlage
- Multi-level user capability
- Up to 15 different group or individual codes
- Master, manager, emergency, service codes
- Individual, group or total user lockout codes
- Non-handed for easy installation and versatility
- 2-wire remote override or key bypass capability
- Passage Mode
- Visual and audible entry indicators
- Flex-Drive™ motor operates latch mechanism
- Also available with curved Regal handle: DL2775 version
- Also available in DL2750 Knob version
- "WP" Weatherproof Models -31°F to +151°F
- Available in five finishes: polished brass(US3), antique brass (US5), polished chrome (US26), satin chrome (US26D), duronodic (US10B).

See audit trail lock accessories on page 5 and ordering information chart on page 15.





Curved regal handle option

mechanism ensuring longer life and complies with ADA specs providing barrier-free access to the disabled.

Lever sets feature clutch

Lever sets feature clutch mechanism ensuring longer life and complies with ADA specs providing barrier-free access to the disabled.



Trilogy: Choice of audit trail pushbutton locks

DL3000 Series Advanced Audit Trail Cylindrical Lock

Similar features to DL2700 and DL2800 Series, but with:

- 300 User Codes: Master, manager, supervisor & basic users
- 1600 Event Log
- 4 programming levels, 4 user groups
- 3, 4, 5 or 6 digit codes, 1-Time service code
- Real time clock
- Time zones
- 150 scheduled events (Lock/Unlock, Code Disable/Enable)
- 4 "Quick Schedules" of the most common routines
- 100% fingertip programmable or PC programmable with Alarm Lock DL-WINDOWS – Windows software
- Non-volatile memory
- Passage mode enabled by Master's and Manager's codes
- Optional hand-held AL-IR1 Infrared Printer may be used to print the Event Log and User Code list (See Pg. 4)
- Available in five finishes: polished brass(US3), antique brass (US5), polished chrome (US26), satin chrome (US26D), duronodic (US10B).
- All IC Core models include a large format key in knob cylinder, supporting Best, Falcon, Arrow and KSP. "Special Order Interchangeable Core Preps: Yale, Medeco, Sargent, Corbin/ Russwin, Schlage
- "WP" Weatherproof Models -31°F to +151°F

DL2800 Cylindrical Lock

- Rugged clutch mechanism insures long life & durability
- 150 scheduled events
- 200 User Codes: Master, Manager, Supervisor and Basic Users. Also one-time entry code
- 1000 Event Log
- All IC Core models include a large format key in knob cylinder, supporting Best, Falcon, Arrow and KSP. "Special Order Interchangeable Core Preps: Yale, Medeco, Sargent, Corbin/ Russwin, Schlage
- \bullet Weather resistant with operational temperature range of +151°F to -20°F
- Timed entry allowance from 5-15 seconds
- Greater security with "Temporary Keypad Lockout" after 3 unsuccessful code-entry attempts
- Audit Trail with Time/Date Stamp for a printable record of all electronic activity
- Real Time Clock
- Relay may be programmed to energize when one or more selected events occur
- 4 Time-Out functions
- Battery operated; uses 5 AA batteries
- Available in standard key override and interchangeable core models accepting 6 or 7 pin cores from Arrow, Best, Falcon, or KSP. Other IC core preps available.
- Available in five finishes: polished brass(US3), antique brass (US5), polished chrome (US26), satin chrome (US26D), duronodic (US10B).
- Available in standard Trilogy leverset (straight) or with new Regal (curved) lever

See audit trail lock accessories, right and ordering information chart on page 15.



Accessories for all Trilogy audit trail locks



AL-DTMII Data Transfer Module: Module used to transfer program data from the PC to the keypad and receive Audit Trail from the keypad. Can send program data for up to 96 keypads.



Trilogy PC Software Kit AL-PCI2. Windowsformat software kit used to program Trilogy lock, codes, schedules, view audit trail reports. Kit includes DL-WINDOWS software and serial computer interface cable

(required). **ALPCI2-U**, as above with USB interface cable



AL-IR1 Infrared Printer: Prints the event log and user code with hand-held convenience.



For Prox Models, AL-PRE: Prox Card Reader/Enroller Enables instant, automatic enrollment of Prox Cards into DL-Windows (just tap the prox Card/fob device to the unit's faceplate to enroll)! Supports all Prox Cards and Prox Keyfobs. Simultaneous card enrollment, downloading or polling – all on just one serial port. 9V Battery operation.

Prox reader capabilities: with Trilogy durability



Trilogy prox lock

PDL3000 Series PIN/Prox Cylindrical

- Accepts HID Proximity cards and keyfobs including 26, 33 and 37 bit formats etc.
- 2000 User codes; Master; manager; supervisor; basic users
- Users are individually programmed to use a card only, code only, or for the highest security – both card and code
- Up to 40,000 event Audit Trail with printed time/date stamped log of all electronic activity can be extracted from the lock by using the AL-IR1 (infrared printer), the AL-DTM2 (data transfer module) or AL-PCI (PC interface)
- Card data can be added to software via the lock, card reader module or PC
- Batch enroll feature allows many cards to be quickly added to the software via the lock without the use of a PC
- Weatherproof and operates from +151°F to -31°F
 - Program data transferred to lock via AL-PCI (PC interface or AL-DTM2 (data transfer module)
- Fingertip (keypad) or Windows PCprogrammable

• Real time clock enables up to 500 scheduled events and holiday schedules

Trilogy keypad-free, vandal-proof prox lock

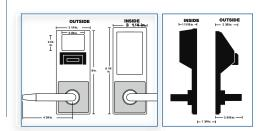
PL3000 Prox-Only Cylindrical

174

- Keyless lock accepts up to 2000 Prox ID
- Concealed electronics for ultra-durability, vandal resistance and dependability even in demanding or high-traffic locales
- Program users, authority levels and up to 500 lock/unlock events via Alarm Lock Windows-based PC software or with portable programmer (AL-DTM II)
- Prox Card enrollment mode for easy enrollment of user IDs directly at lock.
- 40,000 event audit trail log printable at PC or wireless handheld printer (ALIR1)
- Weatherproof for indoor and outdoor applications
- Mechanical key override uses standard knob in key cylinder (supplied). IC core models also available.

- 5 AA batteries furnished; 60,000 cycles typical. Audible low battery alert
- 'Quick Passage' Mode enabled with an authorized user code and function code (does not require lock to be in program mode)
- Available in five finishes: polished brass(US3), antique brass (US5), polished chrome (US26), satin chrome (US26D), duronodic (US10B).
- All IC Core models include a large format key in knob cylinder, supporting Best, Falcon, Arrow and KSP. "Special Order Interchangeable Core Preps: Yale, Medeco, Sargent, Corbin/Russwin, Schlage

See audit trail lock accessories on page 5 and ordering information chart on page 15.



Free online Trilogy seminar

Available 24-7 at www.alarmlock.com Learn to earn on your own schedule at

your pace

- Installation
- Keypad programming
- PC software
- Set unlock/lock schedule
- Printing audit trails
- "Live" easy to understand demos
- High speed or dial-up connection option

Trilogy 101 is also available on CD from your Alarm Lock distributor or sales rep.

Trilogy 4100/4500 Series: Privacy & residency features



Ideal anywhere temporary sessions of privacy are required:

• Single-occupancy restrooms

side

low battery condition.

- Darkrooms
- Executive offices
- Dressing rooms
- Hospital on-call/sleeping rooms

• LED indicator on front of the door will flash while privacy feature is

active. Tri-colored LED indicator also shows code acceptance, denial or

• Confidential file rooms



Residency feature prevents accidental occupant lock-outs.

PostCas DO



• 2000 3 to 6 digit user codes: Master; manager; supervisor; basic users. (PDL-Prox models support up to 2000 Prox. ID cards/fobs or codes.) One-time service codes. Total user lockout code. Keypad lockout after numerous attempts to "guess" codes.

• Programmable "Residency" feature allows users to close the door behind them and

have the lock remain unlocked until it is physically relocked with PIN or Prox device.

- Field-proven, standalone rugged keyless locks with vandal-proof, all-metal keypad
- Weatherproof for use inside and out even in weather extremes from -31 degrees below to 151 degrees F on both sides of the door.
- Fingertip (keypad) or Windows PC-programmable
- Scheduled Events: Real time clock enables up to 500 scheduled events and holiday schedules. Program to lock/unlock; disable/enable users; 4 built-in time schedules
- 40,000 Event Audit Trail with Time/Date Stamped Log.
- Iconic bilingual Privacy and Residency Instructional Signs supplied with lock (English and Spanish; shown above)

4 5 6 Ň 10 19 . . . Also available in mortise model.

12

Trilogy Mortise: Electronic digital locks



Trilogy mortise locks – all the same features as the T3 DL3000 in a mortise lock

DL3500 Series

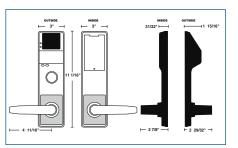
A. US Mortise Lock

B. European Mortise Lock

Similar in functionality to T3 DL3000 Series, plus:

- 300 User codes: Master, manager, supervisor & basic users
- Weatherproof operates from -20°F to +151°F (-29°C to +66°C)
- Fingertip or Windows PC-programmable
- Real time clock enables up to 500 scheduled events and holiday schedules
- 40,000 Event Audit Trail provides a printed time/date- stamped log of all electronic activity
- Long-life batteries and low-battery alert
- US versions: Choose either Classroom or Deadbolt versions and left or right handing (If reverse hand is required, lock is field reversible.)
- Available in standard Trilogy US leverset (straight) or with new Regal (curved) handle trim. Euro version has curved handle as pictured in "B".
- Available in five finishes: polished brass (US3), antique brass (US5),
- polished chrome (US26), satin chrome (US26D), duronodic (US10B). • $1 \frac{1}{4}'' - 1 \frac{1}{2}''$ (3.5 cm) mortise cylinder supplied

See audit trail lock accessories on page 5 and ordering information chart on page 15. For privacy/residency version see page 4.



Trilogy prox mortise lock

PDL3500 Series

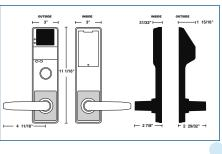
C. US mortise lock with prox

D. European mortise lock with prox

Similar in functionality to DL3500 Series, plus:

- Accepts most HID Proximity cards and keyfobs
- 2000 User codes; Master; Manager; Supervisor; basic users
- Users are programmed to use card only, code only, or card and code
- Card data can be enrolled into software via the lock, card reader module or PC
- Batch enroll feature allows many cards to be quickly added to the software via the lock
- Program data transferred to lock via AL-PCI or AL-DTM2
- Quick Passage Mode enabled with an authorized user code and function code (does not require lock to be in program mode)

For privacy/residency version see page 4.





See audit trail lock accessories on page 5 and ordering information chart on page 15.

6

Access Keypads: 12V/24V AC/DC with Trilogy features



Weatherproof 12/24V digital access keypad

Trilogy DK3000

- Ideal for use with 12V or 24V (AC or DC) electric door strikes, mag lock PM 1200, PM600 or Alarm Lock Remote Release Mag Lock Kit. See page 12.
- Easiest installation in minutes: Wall mount or single gang box
- Timed Egress Input allows door to open for 5, 10 or 15 seconds
- 2 High-Current Rated 8A Relays for entry, alarm zone shunting or lock release by real-time schedule
- Weatherproof, rugged all-metal 12-button keypad
- 2,000 user codes, master, manager, supervisor and basic
- 100% Fingertip or PC Programmable with familiar Trilogy method
- 40,000 Event Audit Trail: Query by PC or Handheld Printer or DTM2 Module
- Real time clock with time-zone adjustments, enables 500 scheduled or holiday events
- Independent Tamper-Report when attempts are made to vandalize or remove DK3000 via an alarm system
- Remote-Release Feature/Request-to-Exit Input

Digital access keypad with prox reader



Alarm Lock: Advanced multi-purpose door alarms

The PG21MS Series includes advanced narrow-stile microprocessorcontrolled door alarms for surface mounting on a door or door frame. Typical applications include emergency fire escape doors, nursing home stairwell doors, rear restaurant and theater doors.

Advanced new features:

- New Designer Look
- Two selectable arming options
- Always Armed Mode when key is turned counterclockwise to the disarm position, the key cannot be removed. To remove key, turn back to arm mode, thus keeping unit armed always.
- Standard Arming Mode when key is inserted turning clockwise will disarm and key can be removed. Turning key clock will arm and key can be removed.
- Status Indicator RED when armed.
- Entry Delay Time Options 15 seconds, 1 min 15 seconds & 3 min 15 seconds
- Self-contained and dual-tamper supervised
- Convenient 'No-Cut' jumpers
- Improved sweeping siren over 95db
- Visual magnetic alignment mode, eliminates templates
- Long-life 9V battery powered (supplied); Low battery alert.
- Strobe version for audible and visual "door in alarm" identification. (shown above).

Non-strobe version also available with new and improved features (inset photo).





Model PG30:

Keypad-controlled narrow stile door alarm, similar to PG21, plus:

- Digital codes for Master, Management and Passage (used for Auto-Arming)
- 3 security levels for: a) High Security b) Unattended applications c) Flexible control for delivery doors, etc.
- Audible low battery warning
- 3 Programmable 95db siren styles: sweep, pulsed, and steady
- Logo key is dual function test button

PGKPD Accessory:

• For optional use with the PG30, this low-profile, brushed aluminum finished accessory provides all functions of the PG30 from the outside of the door. (Available in me tallic silver only.)

Model PG10

 The Pilfergard Model PG10 is an exit door alarm designed to deter the use of the secured door by sounding a twin action alarm when opened by unauthorized personnel. The alarm can be bypassed from inside or outside by the use of a key. (Requires standard mortise cylinder not supplied.) This durable surface mount unit is easily installed and is tamper-supervised with two separate tamper switches. Its test button verifies battery. Optional AC power supply available.



Model LL1

- All of the features of the PG10 unit with addition of a flashing strobe for easy alarm identification.
- Choice of system controllers





Get architects, engineers and contractors' specs online.

Also available on our new website are A & E Specs on all Alarm Lock Products. Simply click on the product you want, and drop the spec right into your existing specs and diagrams in one simple step. The same specs can also be found in the Sweets Directory under Alarm Lock 08710AWA Buyline 3425.



Alarm Lock: Sirenlock panic exit deadbolt hardware

Sirenlock[™] Models 250, 260, 700, and 710 are UL Listed panic alarm deadbolt devices which restrict unauthorized use of exit doors by sounding an alarm, while providing instant egress in emergencies



Delayed egress exit alarm

SIRENLOCK™ MODEL 715

- Offers stylish, cost-effective control of unauthorized use of exit doors
- 15 second delayed egress with instant 95db Dual Piezo alarm (meets UL specifications)
- Instant alarmed exit in case of actual emergency or fire (meets NFPA 1012 Life Safety Code)
- Easy-to-install, surface mount unit in a standard panic bar deadbolt/deadlatch design
- Monitoring output for simultaneous use of CCTV camera, secondary siren, remote monitoring console, etc.
- Smoke detector input can be used to power existing system or standalone smoke detector(s) (Includes armored door cord and cables for wiring)
- 9V battery back-up powers in event of power failure

Clapper plate & full door exit style alarms

A – SIRENLOCK™ MODEL 250/260

- B SIRENLOCK™ MODEL 700/710
- Deadbolt and deadlatch meet relatching requirements
- Blaring 95db dual tone siren
- Selectable 2-minute alarm or constant alarm
- 9V battery powered and audible low battery warningMeets or exceeds UL,
- CFM, ADA, NYC housing requirements • 250/700 Models have
- changeable 2 minute alarm cutoff or manual reset.
- 260/710 Models have changeable 2 minute auto reset or manual reset
- Models 700 and 710 are available in 33" and 48" versions
- Model 700 is also available in red finish (700XRD)
- Non-handed surface installations on single or double doors



MODEL 11A

(Dead bolt only; Not for ADA applications)

• Model 11A is an exit lock designed to control unauthorized use of emergency doors. It provides trouble free service and deters theft from within and outside. Unauthorized use sounds alarm which can only be reset or bypassed with key. Standard features include 1 inch throw deadbolt, warning alarm, outside cylinder capability, tamper switch and long life battery pack. Available for use with double doors or for use with existing panic bars. Optional AC power supply. Requires standard RIM cylinder (not included).

TrilogyExit: Adds audit trail convenience to panic exits

18.

10 10 10

10.1

HID

Pro Card'II

Add Trilogy convenience, programming, flexibility and audit trail to panic exit devices from most major manufacturers

OUTSIDE: Rugged, fieldproven Trilogy digital lock.

INSIDE:

Existing panic exit device – Most major brands supported

TrilogyExit

- Clutch Mechanism insures long life and durability
- Fingertip and/or Windows Programmable
- 2000 User Codes: Master, manager, supervisor and users
- Real Time Clock for up to 40,000 Event Time/Date-Stamped Audit Trail
- Up to 500 Lock/Unlock Schedules (with Time Zone Support)
- Rugged 12-Button Metal Keypad
- Non-Handed; Fully Field Reversible
- Adaptable to most major manufacturers of standard RIM and IC RIM Cylinders
- Battery operated; uses 5 AA batteries

Also available in prox model for added convenience and security. Includes all of the features above plus:

- Accepts most HID Proximity cards and keyfobs
- Users are individually programmed to use a card only, code, only, or for highest security both card and code
- Prox card data can be added to software by uploading from lock, by using AL-PRE or entering directly from computer using DL-WINDOWS software.

Trilogy: Remote release mags, powermags & RTEs



Innovative remote release mag

Kit RR-PM1200PAK

- Advanced 1200 lb. Electromagnetic Lock with Infrared Remote Release
- The power of a mag with the convenience of pocket-size remote controls for reception or staffers
- Complete turnkey system includes: Advanced 1200 lb. Mag, one remote control, and plug-in AC transformer
- Plug-in 12VAC transformer eliminates the requirement for pulling wires or the services of an electrician (optional use)
- Supports up to 100 individual remote controls (AL-REMOTE)
- Releases mag from either side of door
- AL-REMOTE Keyfob features single button operation with positive "click" response
- Automatically-enrolled by system in easy programming mode and is audibly and visually confirmed
- UL-listed; CE-listed



Electromagnetic locks

PowerMag[™] 12/24V

- Strong holding force of 600 and 1200 lb. models
- Perfect for both single and double doors and even sliding doors
- 5-year limited warranty
- Low voltage (12 or 24VDC); including field-selectable models
- Double door models with 1200 lb. locking per side (PM1200SLB1 and 40)

PowerExit[™] Request-to-Exit Push Buttons

- Come in five models, with or without illuminated buttons
- All models have solid aluminum anodized finish US28
- Sizes: 3' x 4 3/4" x 1/4" and 1 5/8" x 4 3/4" x 1/4"
- Back Depth: 1 1/4" and 1 7/8"
- Switch Rating: 250V AC 5A
- Momentary Action

Electric door locks

Models 103 & 104RA

• Models 103 & 104RA are compact electric locks simple to install on all types of doors. The door is locked or unlocked by remote switch, key switch, time programmer or other electrical contact which interrupts the power. Model 103 is our standard "fail-safe" unit which projects the bolt only while power is "on." When the power is "off" the bolt retracts. Model 104RA (reverse action) unlike our standard unit is "fail-secure" and will project the bolt only when the power is "off." When the power is "on" the bolt retracts. 24AC/DC amd 12VAC/DC models available

Electronic combination access lock

Cypher[®] Lock

- Affordable electronic push-button Access Control system
- Permits entry only to those who know its
- correct 4-digit code
- Ultimate in spy-proof code security
- System includes a push-button panel and a logic controller that will activate nearly any electronic door lock
- Adjustable "door open" time and hostage alarm for entry under duress.



Alarm Lock: Essential add-ons and extras

Strikes for model 11A:

Model 210K

• Strike for single or double inswinging door(s) (not included with 11A)

Model K24A

• Strike for single outswinging door (included with 11A)

Model K28

 Strike for double outswinging doors (not included with 11A)



Narrow stile mounting bars

Model 99 (pair) not shown

• 3/8" x 1" anodized aluminum bar – US28 finished. For mounting Model 11A to narrow stile (glass) doors. Specify 36" or 48". (Not Shown)

Rim cylinder

Model CER

• Required for interior arming/disarming of models 11A, 80, 250, 260, 700, 710 & 715. Includes two keys (KA or KD)

Mortise cylinder

Model CEM

• Used with the Pilfergard models PG10 and PG21/E to arm and disarm the alarm circuit. Includes two keys (KA or KD)

Cylinder finger pull

Model 711

• An inexpensive door pull for use when outside key only access is required.

Outside access door pull

Model 707

• For access from building exteriors. Installed on the outside of the door and linked to the lock. After deadbolt is retracted by outside key, a slight pull will release the deadlatch and open the door. 8" x 1 1/2". (For use with all models except Model 11A).



Battery eliminator

Model PP100

• For use with all PG10, PG21/E, PG30, 250,700, 80, 260, 710 and 715 models. The PP100 conserves the battery which automatically takes over as the power source to sound the alarm in the event of a power failure or intentional cut-off. A built-in circuit breaker with push-button reset eliminates troublesome fuse replacements. Includes a cam lock cylinder and 6' of armored cable adequate to provide a door loop at the hinged-side of the door. Can be used with all 6V and 9V models.



Model 44

• The Double Door Holder secures the inactive door to the frame while the active door is closed. Releasing the active door automatically allows both doors to swing freely. Reversible, right or left hand doors. Cast aluminum 8 1/2" long, 3" wide and 2 1/2" high.

Armored door loop

Model 271

• For use with electrified locks. An easy means for bringing electric current from the hinge side of a door frame to the door. 18" flexible armored cable. End brackets are deep drawn anodized aluminum to conceal wire connections.

Single door strike

Models 730 & 725

- Model 730 supplied with models 250, 700 and 80.
- Model 730M supplied with models 260 and 710 and 80. • Model 735 supplied with model 715.

Double door strike

Models 732 & 735

- Model 732 for use with models 250, 700 and 80.
- Model 732M for use with models 260 and 710.
- Model 735 for use with model 715. (Not Shown)







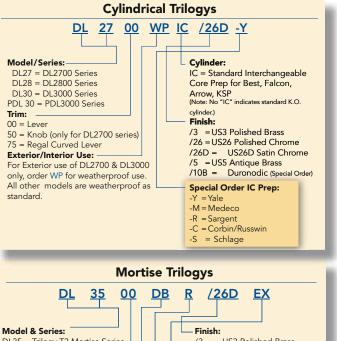


Trilogy family of access control products

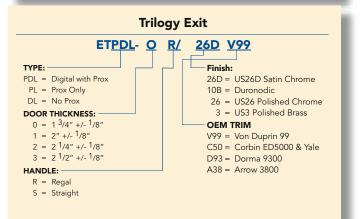
MODEL/ FEATURE	DL2700	DL2800	DL3000	DL4100	PDL3000	DL3500	PDL3500	PDL4100	DL4500
Lock Type	Cylindrical	Cylindrical	Cylindrical	Cylindrical	Cylindrical Prox	Mortise	Mortise Prox	Cylindrical Prox	Mortise
User Codes	17	200	300	2000	2000	300	2000	2000	2000
Code Length	3-5 digits	3-6 digits	3-6 digits	3-6 digits	3-6 digits	3-6 digits	3-6 digits	3-6 digits	3-6 digits
Program- ming	Keypad only	Keypad /PC	Keypad /PC	Keypad /PC	Keypad /PC	Keypad /PC	Keypad /PC	Keypad /PC	Keypad /PC
Vandal-Proof Keypad	All metal, 12 button	All metal, 12 button	All metal, 12 button	All metal, 12 button	All metal, 12 button	All metal, 12 button	All metal, 12 button	All metal, 12 button	All metal, 12 button
Trim w/Rug- ged Clutch	Straight or curved lever	Straight or curved lever	Straight or curved lever	Straight or curved lever	Straight or curved lever	Straight or curved lever	Straight or curved lever	Straight or curved lever	Straight or curved lever
Audit Trail Events	n/a	1000	1600	40000	40000	40000	40000	40000	40000
Scheduled events	n/a	150	150	500	500	500	500	500	500
Proximity Reader					Prox		Prox	Prox	
Privacy Residency				Privacy Residency				Privacy Residency	Privacy Residency
Classroom/ Deadbolt						CR or DB	CR or DB		CR or DB
Weather- proof -31 to 151 F	WP version	Standard	WP version	Standard	Standard	Standard	Standard	Standard	Standard
Handing	Nonhanded	Nonhanded	Nonhanded	Nonhanded	Nonhanded	Handed; Field Reversible	Handed; Field Reversible	Nonhanded	Handed; Field Reversible
Door Thickness	1-5/8 to 1- 7/8" (others on request.)	1-5/8 to 1- 7/8" (others on request.)	1-5/8 to 1- 7/8″ (others on request.)	1-5/8 to 1- 7/8″ (others on request.)	1-5/8 to 1- 7/8" (others on request.)	1-5/8 to 1- 7/8″	1-5/8 to 1- 7/8″	1-5/8 to 1- 7/8" (others on request.)	1-5/8 to 1- 7/8″
Backset	2-3/4" (included); 2- 3/8" option.	2-3/4" (included); 2- 3/8" option.	2-3/4" (included); 2- 3/8" option.	2-3/4" (included); 2- 3/8" option.	2-3/4" (included); 2- 3/8" option.	2-3/4" (in- cluded)	2-3/4" (in- cluded)	2-3/4" (included); 2- 3/8" option.	2-3/4" (in- cluded)
Cylinder	Large key-in- knob, incld - <i>or</i> - IC Prep for Best/Fal- con/Arrow (w/o cyld.)	Large key-in- knob, incld -or- IC Prep for Best/Fal- con/Arrow (w/o cyld.)	Large key-in- knob, incld - <i>or</i> - IC Prep for Best/Fal- con/Arrow (w/o cyld.)	Large key-in- knob, incld - <i>or</i> - IC Prep for Best/Fal- con/Arrow (w/o cyld.)	Large key-in- knob, incld - <i>or</i> - IC Prep for Best/Fal- con/Arrow (w/o cyld.)	Generic mortise cylinder, sup- plied.	Generic mortise cylinder, sup- plied.	Large key-in- knob, incld -or- IC Prep for Best/Fal- con/Arrow (w/o cyld.)	Generic mortise cylinder, sup- plied.
Special Order Cylinders	Yale, Medeco, Sargenct, Corbin/Russ- win, Schlage	Yale, Medeco, Sargenct, Corbin/Russ- win, Schlage	Yale, Medeco, Sargenct, Corbin/Russ- win, Schlage	Yale, Medeco, Sargenct, Corbin/Russ- win, Schlage	Yale, Medeco, Sargenct, Corbin/Russ- win, Schlage	N/A	n/a	Yale, Medeco, Sargenct, Corbin/Russ- win, Schlage	n/a
Relay options	yes	n/a	yes	yes	yes	yes	yes	yes	yes
Battery/Cy- cles Typ.	5AA; 100000	5AA; 100000	5AA; 100000	5AA; 100000	5AA; 60000	5AA; 100000	5AA; 60000	5AA; 60000	5AA; 60000
Ratings	BHMA Grade 1 Lockset; 3hr. Fire Rated Latch	BHMA Grade 1 Lockset; 3hr. Fire Rated Lockset	BHMA Grade 1 Lockset; 3hr. Fire Rated Lockset	BHMA Grade 1 Lockset; 3hr. Fire Rated Lockset	BHMA Grade 1 Lockset; 3hr. Fire Rated Lockset	BHMA Grade 1 Lockset	BHMA Grade 1 Lockset	BHMA Grade 1 Lockset; 3hr. Fire Rated Lockset	BHMA Grade 1 Lockset
Architectural Finishes	US26, US26D, US3, US5 &10B	US26, US26D, US3, US5 &10B	US26, US26D, US3, US5 &10B	US26, US26D, US3, US5 &10B	US26, US26D, US3, US5 &10B	US26, US26D, US3, US5 &10B	US26, US26D, US3, US5 &10B	US26, US26D, US3, US5 &10B	US26, US26D, US3, US5 &10B

			-	
PDL4500	ETDL	ETPDL	DK3000	PDK3000
Mortise Prox	For use w/panic device	For use w/panic device	Standalone Keypad	Standalone Keypad
2000	2000	2000	2000	2000
3-6 digits	3-6 digits	3-6 digits	3-6 digits	3-6 digits
Keypad /PC	Keypad /PC	Keypad /PC	Keypad /PC	Keypad /PC
All metal, 12 button	All metal, 12 button	All metal, 12 button	All metal, 12 button	All metal, 12 button
Straight or curved lever	Straight or curved lever	Straight or curved lever	n/a	n/a
40000	40000	40000	40000	40000
500	500	500	500	500
Prox		Prox		Prox
Privacy Residency				
CR or DB				
Standard	Standard	Standard	Standard	Standard
Handed; Field Reversible	Nonhanded.	Nonhanded.	n/a	n/a
1-5/8 to 1- 7/8″	1-5/8 to 1- 7/8" (others on request.)	1-5/8 to 1- 7/8" (others on request.)	n/a	n/a
2-3/4" (in- cluded)	n/a	n/a	n/a	n/a
Generic mortise cylinder, sup- plied.	Generic Rim Cylinder, sup- plied. Other mfrs. Cylin- der Adapters must be ordered separately.	Generic Rim Cylinder, sup- plied. Other mfrs. Cylin- der Adapters must be ordered separately.	n/a	n/a
n/a	n/a	n/a	n/a	n/a
yes	yes	yes	yes	yes
5AA; 60000	5AA; 60000	5AA; 60000	n/a	n/a
BHMA Grade 1 Lockset	BHMA Grade 1 Lockset	BHMA Grade 1 Lockset	UL	UL
US26, US26D, US3, US5 &10B	US26, US26D, US3, US5 &10B	US26, US26D, US3, US5 &10B	US26, US26D, US3, US5, 10B, Metallic Sil- ver or Bronze	US26, US26D, US3, US5, 10B, Metallic Sil- ver or Bronze

Ordering Information



DL35 = Trilogy T3 Mortise S Trim: 00 = Standard Lever 75 = Regal Curved Lever (US		/3 = US3 Polished Brass /26 = US26 Polished Chrome /26D= US26D Satin Chrome /5 = US5 Antique Brass /10B = Duropodic
Lock Body: DB = Dead Bolt CR = Class Room (U.S. Only	/)	European Model Suffix Not Used For U.S. Models
Handing:		*Note: Standard Lever for U.S.
Your Door -	Order -	Models is Straight Lever.
Left Handed	L	Standard Lever for European Models is Curved Tubular Lever
Right Handed	R	Wodels is Curved Tubular Lever
Left Hand Reverse Bevel	R	
Right Hand Reverse Bevel	L	(Note: Trim is non-handed. Lock body is field reversible.)



Trilogy: The leader in electronic pushbutton locks

Trilogy provides a simple solution to implementing **HIPAA** regulations and securing private health information records with the minumum effort and fuss – guaranteed.

For all those who handle patient records:

Inited States, Department of

Are they secure around the clock? Who accessed them, when?

Effective with April 2004's deadline, those who access these files must be logged for later reference. Trilogy locks by Alarm Lock are HIPAA compliant by design, citing chapter and verse, below:

> "Security Standards for Health Information (Public Law 104-191; Item D, Section 1173)

(1) Security Standards. - (shall) take into account:

About HIPAA (Health Insurance Portability and Accountability Act):

HIPAA (US Health and Human Services Law 104-191) is a statute enacted in 1996 by Congress to encourage national standards to protect the privacy of Personal Health Information (PHI). HIPAA Compliance, is required by institutions handling confidential patient records. The US Department of Health and Human Services issued the Privacy Rule to implement the requirements of HIPAA. This rule addresses the use and disclosure of individual's protected health information, as well as standards for individuals' privacy rights to understand and control how their health info. is used. Deadlines for all Health Care Providers, including health plans, their administrators and their clearing houses, have now all expired.

To comply, a covered entity must develop and implement policies and procedures that restrict access and uses of protected health information based on specific roles of the members of their workforce. They must identify the persons, or classes of persons in the workforce who need access to protected health information to carry out their duties, the categories of protected health information to which access is needed and any conditions under which they need the information to do their jobs.

Health & Human Services

"the value of audit trails in record systems." (iv)
Get 40,000 event audit trails from the Trilogy Lock locally or at your PC. Know who entered what door by date and time and name.

"the costs of security measures;" (ii)

- Trilogy locks: Economically and easily installed in less than an hour, retrofitting any lockset. No wires to run. Use inside or out, including weather extremes.
- 2000 user PINs or ID Cards supported at each lock.
- Self-contained, battery operated. No keys to manage. Key override including your choice of optional IC cores.

"the need for training persons who have access to health info." (iii)

- Easy to use with 3 to 6 digit PINs. No user training required.
- Keypad programmable for master, management and user code hierarchy, with lockdown, group lockout or individual user code disable tool-free.
- With one finger, managers can add authorized users and/or disable any staffer or exstaffer's code in seconds, too--without delays and expense getting any keys back or rekeying locks.

To avoid fines of \$25,000 to \$250,000: "covered entities (shall) provide records and compliance reports and cooperate with and permit access to information for investigation"

• Get hard copy records or store electronic files of up to 40K Audit trails and door access, example, door to medical records room A-M, by time, date and user. Query use with Trilogy's handheld printer or archive at your PC using Trilogy Windows.

"Data must be safeguarded ... Example: securing medical records with lock and key or pass code, and limiting access to keys or pass codes."

The proven choice of more hospitals, firms and institutions –

For more than three decades



Alarm Lock Systems, Inc. has built a strong reputation as a respected leader in the design and manufacture of electronic and mechanical access and egress control products. Originally known worldwide for its superior Sirenlock[™] panic exit and delayed egress exit alarms in full-door and clapper styles, Alarm Lock has nearly eclipsed its original product success with that of another - the incredibly-popular, innovative Trilogy® line of standalone access locks. These aesthetically-pleasing, durable electronic digital locks, also known as the Trilogy "T2" and "T3" Series, are growing strong. Used by today's best-known, leading retailers, colleges and institutions around the globe, handsome Trilogy locks come in weatherproof models, as well as cylindrical and new mortiselock styles. Many offer "Audit Trail" that allows a log of all entry activity to be printed to either a handheld infrared printer or a Windows-based PC. Many models even offer real-time locking and event scheduling for weekends, holidays and the like, selected by lock and by user or user group, for real labor savings. The very latest addition to this line is the Trilogy Prox Lock Series. These combine the key features of established standalone Trilogy locks with proximity technology. Compatible with virtually all HID systems cards and keyfobs, Trilogy Prox Locks bridge the gap between single door and badged access systems.

Trilogy is the choice of prestigious universities, leading retailers, top chain stores, hospitals, laboratories, airports and office facilities – everywhere secured access or egress is a concern. With Alarm Lock's wide range of electronic access locks, Trilogys push all the right security buttons for security directors, business owners, and facility managers, who know that Alarm Lock's keyless access dependably promises time-automated security and a wealth of management information. Meanwhile, Alarm Lock's door alarms and panic exit hardware devices remain a security industry staple.

advanced access egress solutions



Protection anywhere. Reliability everywhere

ALARM LOCK

345 Bayview Avenue • Amityville, NY • 11701 • USA • 1-800-ALA-LOCK • 631-789-4871 • Fax: 631 789-3383 www.alarmlock.com • Publicly traded on NASDAQ: **NSSC**

Trilogy® is a registered trademark of Alarm Lock. Sirenlock is a trademark of Alarm Lock. ©Alarm Lock, 2004 Specifications subject to change. Patents Pending. ALA112J