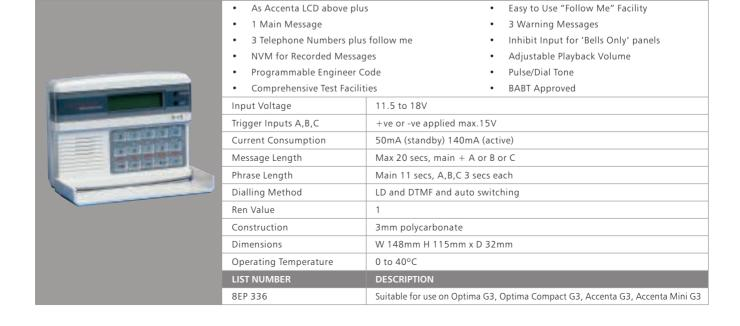


ACCENTA SPEECH DIALLER

# G3 Accenta / Optima Accessories

#### ACCENTA LED RKP Up to four keypads per control panel Illuminated keys Can be mixed with Accenta LCD keypads On-board PA facility Full LED status indication Entry / Exit tones Keypad Type LED 11 to 15V Operating Voltage Current Consumption 40mA Temperature Range 0 to 50°C Construction White 3mm polycarbonate Dimensions W 122mm H 85mm x D 28mm **LIST NUMBER** DESCRIPTION 8EP 219 Suitable for use on Optima G3, Optima Compact G3, Accenta G3, Accenta Mini G3

### ACCENTA LCD RKP Can be mixed with Accenta LED keypads Up to four keypads per control panel Full LCD status indication Illuminated kevs On-board PA facility Entry / Exit tones Programmable user strings Programmable zone descriptions Backwards compatible with all Accenta control panels Programmable backlight options for keypad and LCD display LCD English text display Operating Voltage 11 to 15V Current Consumption 40mA Temperature Range 0 to 50°C Construction White 3mm polycarbonate W 148mm H 115mm x D 32mm Dimensions LIST NUMBER 8EP 332 Suitable for use on Optima G3, Optima Compact G3, Accenta G3, Accenta Mini G3







# G3 Specification

SIMPLE SET READER / KEYFOB						
	Up to 4 Simple Set readers per panel		No Master Keyfob for ease of programming			
	Can be mixed with Accenta keypads		Relay output for keyswitch input panels			
44	Up to 8 Keyfobs per Reader		Full mimic of panel / keypad sounds			
22,25,25	Reader					
	Operating Voltage	11 to 15V from Panel	Reading Distance		Nominally 20mm	
	Current Consumption	100mA max	Relay	Contacts:	100mA max	current capability
The same of the sa	Construction	White 2mm ABS	Dimensions		W 118mm H 84mm x D 22mm	
11111111	Keyfob					
	Power	Inductively powered (no batteries) Material		Material		Polycarbonate
	LIST NUMBER	DESCRIPTION L		LIST NUMBER [		DESCRIPTION
	SS/01	Reader with 2 keyfobs		SS/F		Keyfob

Specifications	Optima G3	Optima Compact G3	Accenta G3	Accenta Mini G3	
On board keypad & display	Yes	Yes	No	No	
Simple Set Interface	Yes				
RKP Indication	Yes (not supplied)		Yes (supplied)		
8 Zones	+ve loop, fully programmable				
Tamper	-ve loop global				
PA	-ve loop				
Bell Output	12V latching, timed 1 to 99 minutes				
Strobe Output	12V				
Extension Speaker	Max two 16 Ohm				
Entry/Exit Timers	Programmable 10 to 990 seconds				
Zone Input Delay	300 or 800ms selectable				
Set +ve Output	Source 10mA, sink 40mA, programmable polarity				
CPU Current consumption (standby)	55mA		45mA		
RKP Current consumption (standby)	25mA				
Low voltage output	13V +/- 5%				
Rechargeable battery	Up to 7Ahr	Up to 2.1Ahr	Up to 7Ahr	Up to 2.1Ahr	
Communicator outputs	Yes	No	Yes	Yes	
Communicator output types	Intruder, PA, Confirmed, Fire, Abort, Set				
Communicator input	Line fail				
PCB Fuses	1 x 1.6A, 3 x 1.0A				
Mains input fuse	125mA anti-surge				
Total current output	1 Amp when supported by fully charged battery				
Mains supply voltage	230V +/- 10%				
RKP wiring	6 core Max distance 100m				
Dimensions CPU (HxWxD)	230 x 290 x 80mm	200 x 253 x 55mm	230 x 290 x 80mm	200 x 253 x 55mm	

### **ADE**

The Arnold Centre Paycocke Road Basildon Essex SS14 3EA United Kingdom		Telephone +44 (0)1268 563000
E-mail more@ade.co.uk	Fax (International) +44 (0)1268 563360	Fax (UK) +44 (0)1268 563563
Website www.ade.co.uk	Registered office: Novar plc Novar House 24 Queens Road Weybridge Surrey KT13 9UX Registered No	





## **G3** Domestic Intruder Panels



A haven of peace and security – that's what your home should be, but when it really matters it's best to be safe, not sorry. An unprotected property is a vulnerable one at any time, day or night. Every home needs the protection of a reliable alarm system, but sometimes people are put off by the prospect of false alarms or complicated setting procedures.

At ADE we understand these concerns. ADE Optima/Accenta products have been installed in over 2 million homes in the UK. Our latest range is just as reliable and simple to use but offers in addition enhanced Fire Detection and External Lighting Control facilities, conforming to CE specification directives and BS4737 standards.

### 8 Zones

Each one is separately identified on the keypad and provides ample security detection for most domestic properties.

### 3 part set programs

Allows three programmed setting levels dependent on the people in the property or the level of protection required, eg. night-time with upstairs detectors off and perimeter detectors on.

### Simple set readers for ease of operation

Up to 4 stylish readers can be used to SET/UNSET the system using a proximity keyfob. Ideal for young, elderly or infirm.


### Personal attack facility

Any number of PA buttons may be set to activate the system in an emergency. An additional PA facility exists on the remote keypads.

### Remote keypads for added flexibility

Up to four slimline keypads can operate the system from any point in the property.

### **G3** Features Continued



### 6 Digi-Outputs

For a wire-in digital communicator, RedCare STU or Dialler. This allows the system to communicate with an Alarm Receiving Centre for direct police response (not fitted on Optima Compact G3).

### Input for Remote Keyswitch or Push to Set Switch

A remote keyswitch or push (eg. door bell) may be used to set or unset the system.

### **Fire Zone**

Any number of zones can be programmed as a Fire Zone. Two types are available: Standard Fire – Operated only when system has been set; 24 Hour – Operates all of the time.

### **Lighting Control Feature**

The G3 range is compatible with ADE's lighting controller giving full manual and automatic control over security lighting.

### **Duress Code**

Allows the user to unset the system and silence the alarm under duress, using a second code that will communicate an alarm to an Alarm Receiving Centre.

### Chime

Can be used to select a low security chime alarm for various areas of your house, even when the main alarm is turned off. When a door is opened or a detector triggered in an area set to chime, the control panel will deliver a low-volume 'bing-bong' sound to alert you. This is ideal for areas in which a child may be in danger.


### **Service Timer Warning**

It is recommended that your alarm is maintained periodically and this feature highlights the most appropriate times. This, however, will not interfere in any way with the day to day operations of your system or its capabilities.

### **Built-in tamper control**

To protect all wiring and detectors in the system from unauthorised access including the control panel and remote keypad covers.

# G3 Accenta / Optima





ACCENTA G3
8 ZONE
REMOTE KEYPAD
COMMUNICATING
LARGE CASE



ACCENTA G3 MINI 8 ZONE REMOTE KEYPAD COMMUNICATING COMPACT CASE



OPTIMA G3 8 ZONE ON-BOARD KEYPAD COMMUNICATING LARGE CASE



LIST NUMBER	DESCRIPTION	
8SP 401	Accenta G3	
8SP 400	Accenta Mini G3	
8EP 395	Optima G3	
8EP 396	Optima Compact G3	
SS/OPTKIT/M	Optima G3 Compact with Simple	
	Set reader and 2 keyfobs	
SS/ACCKIT/M	Accenta G3 Mini System with Simple	
	Set reader and 2 keyfobs	

OPTIMA COMPACT G3 8 ZONE ON-BOARD KEYPAD COMPACT CASE

